HOLYOKE COMMUNITY COLLEGE BOARD OF TRUSTEES

Minutes of January 22, 2019

The 373rd meeting of the Holyoke Community College Board of Trustees was held on Tuesday, January 22, 2019, in the John T. Hickey Conference Room, Chair Robert W. Gilbert, Jr. presiding.

MEMBERS	Robert Gilbert, Chair
PRESENT	Julie Pokela, Vice Chair
	Jose Delgado
	Suzanne Parker
	Lucy Perez
	Evan Plotkin
	Ivonne Vidal
	Haley Wood
MEMBERS	Charles Epstein
ABSENT	Ted Hebert
	Yolanda Johnson
ALSO	Olugbemiga Adekunle, Michele Cabral, Nick D'Agostino, Karen Desjeans,
PRESENT	Veena Dhankher, Mary Dixey, Amy Dopp, Rosemary Fielder, Bill Fogarty,
TRESERVE	Curt Foster, Jeff Hayden, Kim Hicks, Olivia Kynard, Clare Lamontagne, Laura
	Lefebvre, Nelson Lopez, Jeff Lurken, Moira Maguire, Karin Moyano Camihort,
	Ed Murch, Monica Perez, Kristine Ricker Choleva, Michelle Robak, JoAnne
	Rome, Christina Royal, Tony Sbalbi, Amanda Sbriscia, K.C. Senie, Idelia
	Smith, Michele Snizek, Linda Szalankiewicz, Renee Tastad, Ken White, Chris
	Yurko
CALL TO ODDED	
CALL TO ORDER	Chair Gilbert called the meeting to order at 8:06 a.m.
APPROVAL OF THE	On a motion by Trustee Parker and seconded by Trustee Plotkin, it was
MINUTES	VOTED to approve the minutes of the November 27, 2018 meeting as
	presented.
APPROVAL OF	On a motion by Trustee Vidal and seconded by Trustee Woods it was VOTED
PERSONNEL ACTIONS	to approve the January 22, 2019 personnel report of extension of appointments
	for the Non-Unit Professional Staff as presented.
	On a motion by Trustee Parker and seconded by Trustee Vidal it was VOTED
	to empower the President of the College to approve all personnel actions prior
	to the next meeting.
REPORT OF THE CHAIR	Aside from several phone calls with President Royal, Chair Gilbert also
	participated:
	• On 11/27/18 Chair Gilbert met with President Royal to discuss and review
	the Strategic Plan in preparation for the December 4 th meeting with the
	Department of Higher Education where HCC sought approval for the
	mission change and the Strategic Plan.

- On 11/29/18-11/30/18 Chair Gilbert along with President Royal and six members of the Board attended the New England Governance Institute for Student Success conference in Nashua, New Hampshire. The conference focused on technology, governance and Board assessments.
- Chair Gilbert provided the Board with the 2019 Committee Listing. He thanked the Board members for their time, participation and commitment to serving on these committees.
- On 1/8/19 Chair Gilbert met with President Royal to set the agenda for today's meeting.

PRESIDENT'S REPORT

President Royal announced the format of the Board of Trustees meetings will be changing. The Board meetings will now focus on one specific topic to allow for a more in depth discussion.

Strategic Plan Updated provided by Dr. Kathryn Senie

HOLYOKE
COMMUNITY
COLLEGE

Board of Trustees

FY 2019-22 Strategic Plan Update

Tuesday, January 22, 2019 Kathryn Senie, J.D., Ed.D, Chief of Staff

FY 2019-22 Strategic Plan

- ✓ Culmination of a year-long planning process.
- ✓ Hundreds of faculty, staff, students, alumni, trustees and community members.
- ✓ Reflects our region, culture and mission, 5 dominant themes emerged.
- ✓ Living document designed to deliver a transformational education for our students.

Implementing the Strategic Plan:

- 5 Teams carry out Strategies, Objectives, Action Items
- A. Professional Development & Inclusion
- B. Course Offerings & Placement
- C. Student Support
- **D.** External Alignment
- E. Resources

96 Participants: Teams are interdisciplinary, cross functional and responsible for multiple aspects of the Plan.

"Starting with the end in mind."

4 Strategies, 9 Objectives, 21 Measurable Outcomes

For example by 2022:

- ✓ Close the Achievement Gap by 4 percentage points.
- ✓ Increase Retention Rates by 4%.
- ✓ Boost Graduation/Transfer Rates by 4%.
- ✓ Decrease % students Develop. Math/Eng. by 4%.
- ✓ Increase employment rate of students of color by 4%.

Charge to Teams

- ✓ Know the SP Strategies, Objectives, Outcomes.
- ✓ Assign and carry out Action Items.
- ✓ Use data to inform work.
- ✓ Provide regular progress reports.
- ✓ Review FY2020 Budget Narratives with Cabinet.
- ✓ Identify Action Items for 2019-2020 academic year.

You cannot improve what you cannot measure.

Office of I.R.

- ✓ Baseline indicators and target metrics.
- ✓ Assist with design of rubrics, surveys and data collection/tracking tools.
- ✓ Work with teams, chief of staff, Cabinet on short team, mid-term and long term metrics.

Director I.R., Chief of Staff, Cabinet & Teams

- ✓ Attend training on evaluation and measurement.
- ✓ Confirm Short Term Outcomes: Year Zero.
- ✓ Identify Mid-Term Outcomes: Years 1-2.
- ✓ Re-affirm Target Outcomes: Year 3.
- ✓ Participate in regular SP meetings.
- ✓ Provide monthly updates on progress.

Success Looks Like: Strategic Plan is part of the HCC culture

- ✓ Faculty, staff, students, alumni, trustees and community remain involved.
- ✓ Student success interventions are evaluated.
- ✓ Decisions are data-informed.
- ✓ College budget aligned with Strategies, Objectives, Action Items.
- ✓ Measurable Outcomes are achieved!

Chair Gilbert thanked Dr. Senie for her presentation and for leading the work on the Strategic Plan.

Strategic Plan In-Depth: Basic Needs Housing/Student Homeless

Update provided by Renee Tastad, Interim Assistant Vice President for Student Affairs & Dean of Enrollment Management and Anthony Sbalbi, Dean of Student Services.

Ms. Tastad stated that 2899 is the number of people who are homeless. This number does not include people who were doubled-up or couch-surfing. The almost 3000 people counted also do not include the 1,125 people who were displaced by Hurricane Maria and staying in hotels and motels with FEMA.

The 2018 count identified 709 individuals, in addition to 2190 people in families with children (613 families). Among those counted:

- 211 were veterans
- 144 were young adults on their own
- 71% of the young adults were themselves parenting small children

Among the Western Massachusetts population:

- 89% of homeless veterans are located in Northampton and Pittsfield, because of the presence of the VA Medical Center and Soldier On;
- 73% of families in shelter are in Springfield because the state's Western Massachusetts shelter units are concentrated in Springfield;
- 68% of evacuees from Hurricane Maria were counted in West Springfield, as a result of FEMA placing evacuees in hotels and motels in that city; and
- There are concentrations of unsheltered individuals in downtowns of cities and towns, as these are the places people can access assistance

Certain populations of young people have increased risk of homelessness, including those who are:

- LGBTQ
- Youth of color
- Young single parents
- Youth without a high school diploma or GED

Ms. Tastad explained how this relates to HCC Students according to the Wisconsin HOPE lab survey of 386 HCC students in 2017:

- Approximately 16% of HCC students experienced some form of homelessness in the last year, and 46% were housing insecure
- Across the state, 49% of MA Community College students reported some level of housing insecurity, as did 47% nationwide
- 60% reported receiving some other form of public assistance, such as SNAP benefits or MassHealth
- 41% reported needing to borrow money from family or friends in the past year to pay bills

Mr. Sbalbi spoke about the services and programs offered through the Thrive Center. The Thrive Center saw 193 new students in 2018. Of the 193 students 92 or 47% were referred to housing resources and of the 193, 24 were homeless and 21 were in danger of becoming homeless. The Department of Higher Education is running a pilot placing homeless or housing insecure community college students in residence halls beginning Spring 2019. Up to five beds are being reserved for Community College students at state universities across the state. Only four pilots in original plan but HCC and Westfield are now being considered and are at the table for spring 2019 with the possibility of joining in the fall 2019 semester.

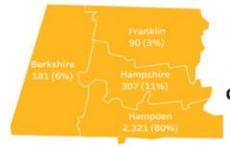
As outlined in our Strategic Plan, by 2022

- The Fall-to-Fall retention rate for all first-time, degree-seeking students will increase by 4 percentage points.
- By 2022, the Fall-to-Fall retention rate for FTDS adult students, students of color, and first generation students will each increase by 4 percentage points.
- By 2022, the retention rate gap (achievement gap) between first-time degree seeking white students and students of color will decrease by 4 percentage points.



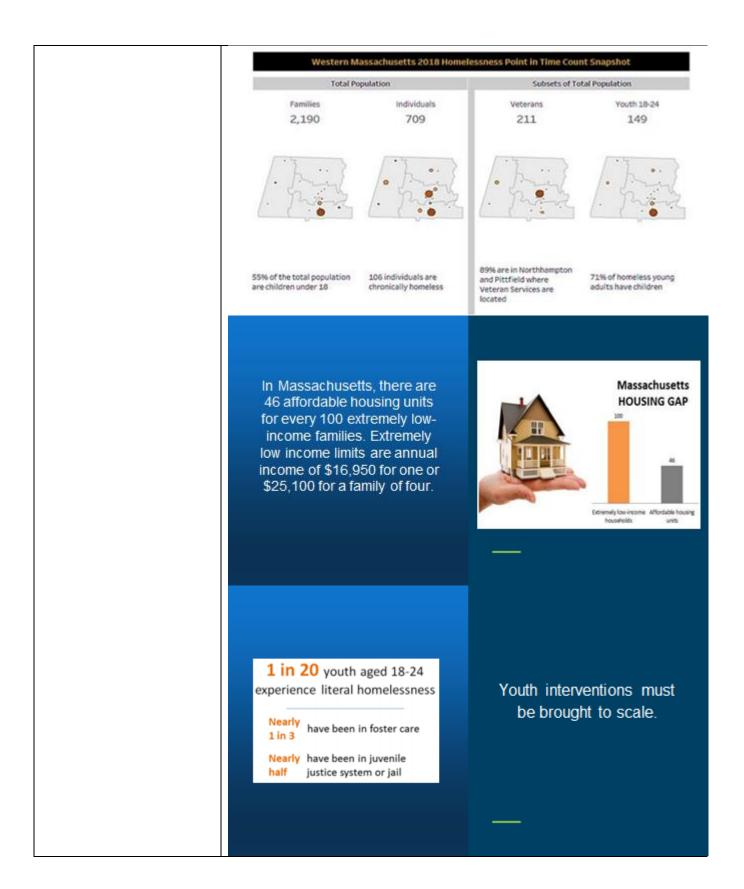
Homelessness in Western Massachusetts

There were almost 3,000 people experiencing homelessness in our region at our January 2018 point-intime count.¹



Western Massachusetts
2,899 people homeless
One night in January 2018

¹ Data collected by the Three County Continuum of Care on January 24, 2018 and the Springfield-Hampden Continuum of Care on January 31, 2018.



Wisconsin Hope Lab Survey

	Housing Insecure	Homeless
HCC Students	46%	16%
Mass. Colleges	49%	13%
Nationally	47%	12%

^{*} Percent of students who indicated they were housing insecure or homeless at some point in the last year

What about our students?



Snapshot of HCC Homeless & Housing Insecure

Non-heteronormative

Students of color

Between 21-30 years old

Receiving Pell grants

Full-time students

Receiving public assistance

Have borrowed money from friends or family to cover bills

Recommendations from the Wisconsin Hope lab:

HCC is already...

- · Partnering with community agencies like housing agencies
- · Adding college resources to faculty syllabus

HCC is exploring...

- . Using predictive analytics to identify students in need
- "Host homes" for homeless students at the 4-year residential colleges and universities

Educate. Inspire. Connect.

<u>Vision:</u> Holyoke Community College aspires to be a college of academic excellence known for helping students overcome barriers to success.

<u>Student Experience Statement</u>: HCC commits to delivering a transformational student experience characterized by:

A "connection network" that draws people, services and knowledge together to address students' fundamental needs and thus ensure their readiness to succeed at HCC



THRIVE@HCC

- Referrals to community resources (i.e. Housing agencies and organizations and Community Legal Aid)
- Referrals to on-campus resources (i.e. Food Pantry and Career Closet)
- · Free applications for SNAP (food assistance) and MassHealth
- · Financial coaching and budget planning
- · Help establishing or fixing credit

THRIVE@HCC

- Calendar Year 2018 Thrive saw a total of 193 new students
- Housing Referrals = 92 students (47%)
 - o Currently homeless = 24
 - Danger of becoming homeless = 21

Thrive Center Housing Partners

CHD Safety Zone

Shine Gandara Center

Providence Ministries

Trinity Health of New England

MA Student Housing Security Pilot

- · Grant from MA Comm. on Unaccompanied Homeless Youth
- · State Universities house 5 homeless Community College students
 - Must be 26 years old or younger
- HCC and Westfield have a goal to start in fall 2019
- Exploratory teams from both institutions meeting on Jan. 25

Thrive Center Potential Partners

Wayfinders
Holyoke Housing Authority
Campaneras
Bethlehem House
Catholic Charities
YWCA
Friends of the Homeless
DTA

Strategic Planning Priorities Addressed

Strategy #2: Work with the communities we serve to increase equity.

Objective 2.1: Increase student success through a holistic approach addressing underrepresented students' academic and life challenges.

Action Items

 Connect to community based organizations to help students remove barriers to educational and career opportunities (e.g., homelessness, food insecurity, mental health, addiction, childcare, transportation) as informed by the Student Experience Workshop and non-cognitive assessment.

Strategic Planning Metrics

Measurable Outcomes:

By 2022, the Fall-to-Fall retention rate for all first-time, degree-seeking students will increase by 4 percentage points.

By 2022, the Fall-to-Fall retention rate for FTDS adult students, students of color, and first generation students will each increase by 4 percentage points.

By 2022, the retention rate gap (achievement gap) between first-time degree seeking white students and students of color will decrease by 4 percentage points.

MA State Plan to End Youth Homelessness

College Student Experience Hunger & Homelessness

"From a state policy standpoint, supporting homeless students already enrolled in higher education—even if the population is relatively small—makes sense. These individuals have demonstrated great resilience and persistence in confronting challenges to enrollment, retention, and graduation and are already on a path to economic self-sufficiency—assuming they can muster the supports needed to succeed in obtaining postsecondary credentials."

Massachusetts State Plan To End Youth Homelessness, Prepared for Secretary Marylou Sudders, Executive Office of Health and Human Services, Chair of the Massachusetts Commission on Unaccompanied Homeless Youth, 2018. The Executive Director of the Massachusetts Interagency Council on Housing and Homelessness (ICHH) provided direct oversight to the team in conjunction with the UHY Commission.

Student Testimonials

Jeff L

Human Services Major ; Addiction Studies Certificate Spring 2019 taking 18 credits

Gia M.

Visual Arts Major Spring 2019 taking 13 credits Rodrigo S.

Biology Major Spring 2019 taking 14 credits

Bianca T.

Sustainability Studies Major Spring 2019 taking 6 credits

Housing Insecurity to Housing Secure Mr. Sbalbi introduced student Jeff Lurken who provided the Board with his personal story and challenges he has faced throughout his life and through is academic journey.

The meeting was adjourned at 9:34 a.m.

Respectfully submitted,

Haley Woods, Secretary Board of Trustees

Approved: Julie Pokela, Acting Chair, February 26, 2019

ADJOURNMENT

HOLYOKE COMMUNITY COLLEGE BOARD OF TRUSTEES

Minutes of February 26, 2019

The 374th meeting of the Holyoke Community College Board of Trustees was held on Tuesday, February 26, 2019, in the John T. Hickey Conference Room, Acting Chair Julie Pokela presiding.

MEMBERS PRESENT	Robert Gilbert, Chair (via remote participation) Julie Pokela, Vice Chair Jose Delgado Charles Epstein Ted Hebert Yolanda Johnson Evan Plotkin Haley Wood
MEMBERS ABSENT	Suzanne Parker Lucy Perez Ivonne Vidal
ALSO PRESENT	Olugbemiga Adekunle, Michel Cabral, Karen Desjeans, Veena Dhankher, Mary Dixey, Amy Dopp, Clara Elliott, Bill Fogarty, Curt Foster, Jeff Hayden, Kim Hicks, Clare Lamontagne, Laura Lefebvre, Moira Maguire, Stephanie Marcotte, Marcia Mitchell, Karin Moyano Camihort, Ed Murch, Mary O'Connor, Monica Perez, Kristine Ricker Choleva, JoAnne Rome, Christina Royal, Tony Sbalbi, K.C. Senie, Michele Snizek, Linda Szalankiewicz, Renee Tastad, Ken White, Chris Yurko
CALL TO ORDER	Acting Chair Pokela called the meeting to order at 8:06 a.m.
REMOTE PARTICIPATION	The approved motion to allow remote participation for Robert Gilbert are void due to the absence of a roll-call vote and shall be re-voted on at the Board's March meeting.
APPROVAL OF THE MINUTES	The approved motion to approve the January 22, 2019 meeting minutes are void due to the absence of a roll-call vote and shall be re-voted on at the Board's March meeting.
APPROVAL OF PERSONNEL ACTIONS	MOTION: To approve the Appointments for Non-Unit Professional Staff, MCCC Unit Professional Staff, and Faculty
	The approved motion to approve the February 26, 2019 Personnel Actions report for Appointments for Non-Unit Professional Staff, MCCC Unit Professional Staff, and Faculty are void due to the absence of a roll-call vote and shall be re-voted on at the Board's March meeting.
	MOTION: To empower the President of the College to approve all personnel actions prior to the next meeting.
	The approved motion to empower the President of the College to approve all personnel actions prior to the next meeting are void due to the absence of a roll-call vote and shall be re-voted on at the Board's March meeting.

FINANCE COMMITTEE REPORT

Report of the Finance Committee presented by Comptroller Marcia Mitchell.

- **Financial Highlights** Overall, total revenues are 2.97% unfavorable (down \$906,270) and total expenses are 0.04% favorable (down \$7,854) compared to the same period in the prior year.
- Tuition and Fee (T&F) revenue is 5.87% or \$1,155,231 unfavorable compared to the prior year. This is due to a decline in FTE from prior year of 8.5% in the fall and 7.6% in the spring as of January 14th. This decline is partially offset by a per credit fee increase of 3.1% or a \$10 per credit hour along with an increase of \$5 dollars per credit hour for distance learning (online) courses. The FY19 T&F budget is \$21,966,986; \$459,109 or 2% lower than prior year. Based on the first half T&F decline compared to last year, we are currently projecting T&F revenue to shortfall budget by \$1.2 million.
- State Appropriation reflects an increase of 2.89% or \$293,334 is due to timing and fully utilizing available state funds to maximize available cash. Our unrestricted state appropriation is projected to be at the budgeted \$21,347,289.
- Private gifts and grants revenue and expense are not reflected in this report. Grant activity has negatively impacted the College in the first half of the year as the state comptroller dictated that state funded grants be accounted for in the state's accounting system that has resulted in funds not being available. Year to date, the College has had to advance approximately \$125,000.
- **Investment** revenue is not reflected in this report. Estimated returns to date are a market loss of \$220,000.
- **Business and Community Services revenue** is favorable to the prior year by 14.13% or \$37,325 principally due to higher testing fees. Revenue is currently at 34.51% of budget.
- Administrative Allowance revenue which is derived from indirect cost recovery from grant activity is unfavorable to prior year by 57.25% or \$81,486. This variance is due to timing. The full year is projected to be on budget.
- Auxiliary enterprises revenue (bookstore) is comparable to prior year.
- Compensation and Benefit expense is 2.89% or \$495,613 favorable to the prior year and is tracking slightly favorable as a percent of budget at 49.72%. Also, due to the state grant funding delay mentioned above the Colleges compensation expense would have been even lower by \$125,000. Last year at this time the first half represented almost 53% of budget. We are analyzing closely our full and part-time staffing to determine opportunities to offset our revenue shortfalls. This may entail delaying or not backfilling open positions and carefully reviewing part-time staffing requests.
- Supplies and Services is 10.26% or \$455,910 unfavorable to prior year and are tracking at 49.72% as a percent of budget. While tracking at budgeted levels, we will be investigating eliminating or delaying expenses to offset the revenue shortfall.
- Scholarship and Fellowship expenditure is favorable by 25.62% or \$39,317. We are projecting this expense to be on budget.
- Auxiliary enterprises expenditure (bookstore) is unfavorable by 2.6% or \$8,240 compared to last year largely due to timing of inventory purchases. We are projecting favorable net results to budget of \$50,000.

Discussion ensued regarding what the plan is to recuperate from the \$900K deficit and how is this impacting the quality of services. Mr. Fogarty mentioned that currently there are a lot of vacant positions and if left unfilled this should help make up for the shortfall. In order to accomplish this they will be evaluating the need to fill these vacancies.

MOTION: To approve the Second Quarterly Statement of Revenue and Expenses for FY 2019 as presented.

The approved motion to approve the Second Quarterly Statement of Revenue and Expenses for FY 2019 as presented at the February 26, 2019 Board meeting are void due to the absence of a roll-call vote and shall be re-voted on at the Board's March meeting.

REVISED FY 18 AUDITED FINANCIAL STATEMENTS

Report of the Revised FY 18 Audited Financial Statements presented by Assistant Comptroller Curt Foster

The following is a summary of the changes to the financial statements previously approved by the Board of Trustees. The net impact of the Restated Postemployment Benefits Other Pension (OPEB) Plan on the HCC's financial position is a decrease of \$2,275,790 in OPEB Liability and an increase of \$2,607,906 in Net Position. The restatement also impacted the Statement of Revenue and Expenses reducing operating expenses by \$38,357 resulting in a corresponding increase in Total Change in Net Position in the current year.

Commonwealth of Massachusetts

Schedule of OPEB Amounts by Emp Ended 2018			
	Previous	Restated	Change
June 30,2016 Net OPEB Liability	\$21,838,357,000	\$18,955,600,000	\$ (2,882,757,000)
June 30,2017 Net OPEB Liability	\$19,774,929,000	\$17,484,500,000	\$ (2,290,429,000)
Total Deferred Outflows of Resource	\$44,724,919	\$38,821,038	\$ (5,903,881)
Total Deferred Inflows of Resources	\$2,676,816,919	\$2,091,221,038	\$ (585,595,881)
Total Employer OPEB Expense	\$1,034,905,000	\$1,047,600,000	\$12,695,000

KPMG Audit Report of Commonwealth's OPEB Plan Note 3

The Schedule of OPEB Amounts by Employer and Nonemployer has been restated to correct an error in the calculation of net OPEB liability. Specifically, the original calculation did not include projected pay increases for employees in the attribution (allocation) of the actuarial present value of projected benefit payments to past and future service.

Holyoke Community College

Statement of Net Position Year ended June 30			
Total Deferred Outflows of Resources	\$4,947,707	\$4,703,835	\$(243,872)
NET OPEB liability	\$19,648,543	\$17,372,753	\$(2,275,790)
Total Non-current Liability	\$40,429,802	\$38,154,012	\$(2,275,790)
Total Deferred Inflows of Resources	\$5,160,949	\$4,584,961	\$(575,988)
Unrestricted Net Position	\$(16,446,982)	\$(13,839,076)	\$2,607,906
Total Net position	\$33,923,378	\$36,531,284	\$2,607,906
			_
Statement of Rev and Exp Year ended June 30	,2018		
Total Operating Expense:	\$62,327,696	\$62,289,339	\$(38,357)
Total Change in Net Position	\$12,351,430	\$12,389,787	\$38,357

MOTION: To approve the Revised FY18 Audited Financial Statements as approved by the Audit & Finance Committee on October 23, 2018, with subsequent revisions related to allocations by the Commonwealth of Massachusetts regarding retiree benefits.

The approve motion to approve the Revised FY18 Audited Financial Statements as approved by the Audit & Finance Committee on October 23, 2018, with subsequent revisions related to allocations by the Commonwealth of Massachusetts regarding retiree benefits and presented at the February 26, 2019 Board meeting are void due to the absence of a roll-call vote and shall be revoted on at the Board's March meeting.

SPRING 2019 HIGHER EDUCATION RESOLUTION

Presented by Stephanie Marcotte, HCC/MCCC Chapter President
The Spring 2019 Resolution in Support of Increased Funding for Public
Education is compose of two pieces of legislation. The Cherish Act aims to
improve the funding for public higher education, and The Promise Act aims to
improve funding or public K-12 schools across Massachusetts. The Cherish
Act would establish in state law a minimum funding level for public higher
education, which is no less than the per-student funding level in fiscal 2001.
Fiscal 2001 was the highest level of state funding the public education system
has seen.

Spring 2019 Resolution in Support of Increased Funding for Public Higher Education

WHEREAS, public education that is available to all students from prekindergarten through higher education is foundational to our democracy; and

WHEREAS, all of our students, no matter where they live or study, deserve access to an affordable public college or university, which prepares them for fulfilling careers and to be contributing members of their communities; and

WHEREAS, the Commonwealth's per-student funding for public higher education has declined by 32 percent since

WHEREAS, student debt for public higher education has reached staggering levels, impoverishing students and families, and preventing many from completing their degree programs; and

WHEREAS, faculty and staff in community colleges, state universities and the University of Massachusetts system are experiencing the elimination of programs, service cuts, and increased use of part-time faculty and staff, and

WHEREAS, the Higher Education Finance Commission found in 2014 that our public colleges and universities are underfunded by more than \$500 million a year; and

WHEREAS, the vast majority of students who attend our public colleges and universities live and work in Massachusetts after they graduate, contributing their knowledge and skills to our economy and our communities;

THEREFORE, be it resolved that the Holyoke Community College Board of Trustees urges the Legislature to approve and fund a foundation budget for our public higher education system that guarantees all students access to high-quality, debt-free public higher education.

MOTION: To approve the Spring 2019 Resolution in Support of Increased Funding for Public Higher Education as presented at today's meeting.

The approve motion to approve the Spring 2019 Resolution in Support of Increased Funding for Public Higher Education as presented at the February 26, 2019 meeting are void due to the absence of a roll-call vote and shall be revoted on at the Board's March meeting.

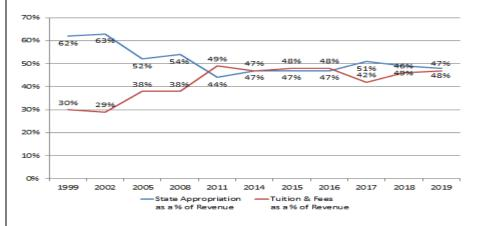
President Royal thanked Stephanie for her work and dedication to our students and acknowledged her for being selected to attend the National Teacher's Leadership Institute.

REPORT OF THE CHAIR	None to report.
PRESIDENT'S REPORT	Strategic Plan In-Depth: Understanding Financials of Higher Education presentation provided by William Fogarty, Vice President of Administration and Finance

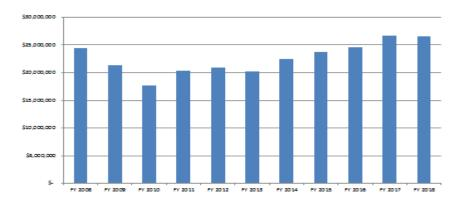
FINANCIAL OVERVIEW

Holyoke Community College February 2019

Financial Sources



History of State Appropriation

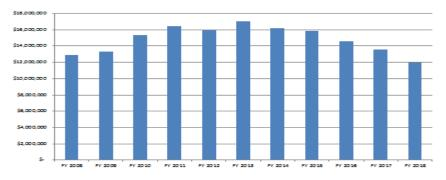


		Sec 2015				No. Contraction and Table 2012									
								-	National Parket				tale over		
				\$100.100.001			Park Second								
							72257								
		_				1.00-1-010	_								10.00
						Book Samuel Mark						1010	-		
				Warmer Market		hand-old	_					1915			1040
Ballon Ballond		Bellev Ber			e de de	for full-market						115			
	14	_				B	17,010.00					19.45			***
	14				144	Stripe Samuel Strip						1115			
	14				140	Named and Adaptive and Adaptive	******				10000	1015			1741
	14				148	Name of Passacol & State	11747116					949			***
	14			Billion Ray N	-	********	******					10.00			****
	14				15	Married Salarand Salarand Salarand	*******					10.05			***
	14			Brian Spills	of the Stewart	See See Amount Co.	1074000				11000	245			***
	84				45	Section Sections 4, 604						245			
_	14		-			Bearing and Personal Street	*******					****			19.49
	14					Today Committee	-					79.05			
	14					hard-th-order					10070	7875			
	14			Bargardia		1001 011	*****	1 8810	1 1000		- 10000	145			141
	14														

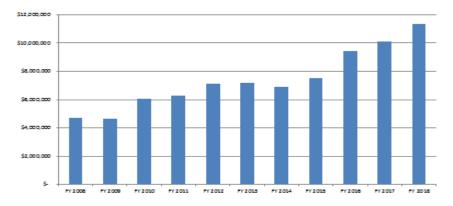
side of the dashboard ("output side") reflects the funding outcomes

The left side of the dashboard ("input side") can be changed, enabling a dynamic scenario-building assessment and development tool.

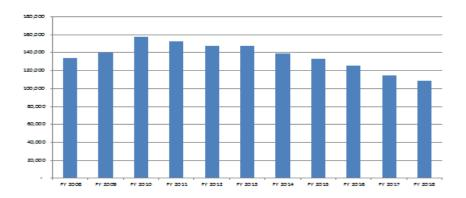
Tuition & Fees Non-Financial Aid



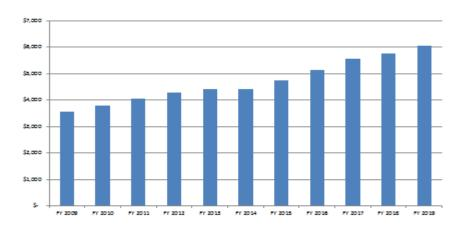
Tuition & Fees Financial Aid



Credits Billed



Mandatory Tuition & Fees



A Few Additional Points

Despite serving one of the lowest-income regions in the Commonwealth, HCC has the lowest per-pupil state appropriation of the four Western Massachusetts community colleges, and is well below the statewide average.

HCC: \$5,474
 State Av: \$6,116
 STCC: \$6,976
 GCC: \$9,478
 BCC \$10,232

 Holyoke Community College is a lso the fourth least expensive community college in the system and the least expensive in Western Massachusetts.

HCC: \$6,060
 STCC: \$6,306
 State Av: \$6,380
 BCC: \$6,750
 GCC: \$6,932

Advocacy

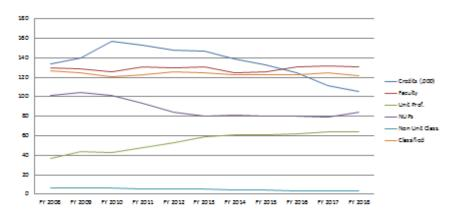
- · Keep it Simple
- HCC Needs More State Support
- State Appropriation Per Student Back to the Future
- · Fully Fund Collective Bargaining
- · Address Deferred Maintenance
- Need Flexibility to Innovate Release the Choke Hold

New Business Model

- · Adapt to New Reality
- · Position HCC for Growth
- · Provide Focus for Resource Allocation

New Reality

Credits & Staffing



Position HCC for Growth

- Strategic Plan
- Student Growth & Success = College Growth & Success
- Regional Growth & Success = College Growth & Success
- · Focus on Resources

What This Does and Does Not Mean

- Does mean we bring greater focus to what we do and do not do.
- Does not mean we abandon the liberal arts or our traditional focus on a broad-based comprehensive educational experience and transfer.

Focus Resource Allocation

- · Aligning annual budget to the Strategic Plan
- · Paying attention to data and metrics
- · Fostering research and innovation
- Fiscal discipline: asking the hard questions and having the hard conversations
- · Being results-driven

Ultimate Goal

 Setting our own course in a time of rapid change.

Acting Chair Pokela thanked Mr. Fogarty for his presentation.

Washington, D.C. National Legislative Summit

President Royal updated the Board on her recent trip to Washington, D.C. where she attended the National Legislative Summit for the Association of Community College Trustees. The group participated with a large delegation of Massachusetts Community College Presidents, Board Chairs, Board Members, and Student Trustees in an extensive series of meetings on Capitol Hill to promote students and the work done by dedicated faculty and staff. The topics of conversation this year included funding for critically-needed Pell grants, reauthorization of the Higher Education Act (HEA), immigration, and food insecurity and homelessness issues facing our students.

ADJOURNMENT

The meeting was adjourned at 9:21 a.m.

Respectfully submitted,

Haley Woods, Secretary Board of Trustees

Approved: Julie Pokela, Acting Chair, March 26, 2019

HOLYOKE COMMUNITY COLLEGE OFFICE OF THE PRESIDENT

MEMORANDUM

TO: Board of Trustees

FROM: Dr. Christina Royal, President

DATE: February 26, 2019

SUBJECT: Personnel Updates

Non Unit Professional - Appointments

Name	Area/Title	Funding	Start Date
Patrick Carpenter	Director of Institutional	Trust	03/20/19
	Advancement		
Olivia Kynard	Interim Affirmative Action/Title IX	Trust	02/10/19
	Coordinator		
Lea Occhialini	Ombudsperson and Chief Culture	Trust	03/04/19
	Officer		

MCCC Unit Professional - Appointment

Name	Area/Title	Funding	Date
Liv Anna	Special Program Coordinator –	Grant	01/27/19 -
Homstead	Behavioral Health Workforce		08/31/19
	Education & Training/Foundations		
	of Health		

Faculty - Appointment

Name	Area/Title	Funding	Start Date
Sofia Bilgrami	Instructor of Culinary/Baking &	State	01/24/19
	Pastry Arts		

SUGGESTED MOTION: To approve the appointments for the above Non-Unit Professional Staff, MCCC Unit Professional Staff, and Faculty.

HOLYOKE COMMUNITY COLLEGE OFFICE OF THE PRESIDENT

MEMORANDUM

TO: Board of Trustees

FROM: Dr. Christina Royal, President

DATE: March 26, 2019

SUBJECT: Personnel Updates

Non Unit Professional - Appointment

_ ,	P P		
Name	Area/Title	Funding	Start Date
Kimberly Quinlan	Early Childhood Education Career Pathway	Grant	03/24/19
	Coordinator		

MCCC Unit Professional – Reappointments for the period 07/01/19 – 06/30/20

Name	Area/Title	Funding
Nancy Bazanchuk	Learning Specialist/Office for Students with Disabilities	Trust
	& Deaf Services	
Eric Farrell	Senior Special Program Coordinator/Student Records	State
Rosemary Fiedler	Special Programs Coordinator/THRIVE	Trust
Barbara Granger	Academic Counselor/Advising Services (20 hours)	Trust
Harry Hill	Special Program Coordinator/Marketing & Strategic	Trust
	Communication	
Susan Jones	Technical Specialist/Health Sciences Division	Trust
Sarah Kapinos	Senior Financial Aid Counselor/Financial Aid	State
Irma Medina	Senior Special Programs Coordinator/Pathways	Trust
Bryn Nowell	Senior Admissions Counselor/Admissions	Trust
Megan Pereira	Grants Writer/Resource Development	State
Karen Rock	Senior Special Programs Coordinator/New Directions	Trust
Shannon Sarkisian	Community Outreach & Admission	Trust
	Counselor/Admissions	
Kimberly Slepchuk	Academic Counselor/Health Sciences Division	Trust

Faculty - One Year Appointment for the Academic Year 2019-2020 - State Funded

Name	Area/Title
Klara Karol	Instructor of Business Administration

Faculty – Reappointments for the Academic Year 2019-2020 – State Funded

Faculty – Reappointme	ents for the Academic Year 2019-2020 – State Funded
Name	Area/Title
Kayla Aliengena	Instructor of Nursing (ADN)
Thomas Barrup	Assistant Professor of Engineering
Mary Buckley	Instructor of Radiologic Technology
Juan Burwell	Instructor of Astronomy
Laurel Carpenter	Assistant Professor of Environmental Science
Eric Carreira	Instructor of Mathematics
Mary Cornell	Instructor of Nursing (ADN)
Sage Franetovich	Assistant Professor of Biology
Joan Giovannini	Assistant Professor of Education
Sheila Gould	Assistant Professor of Childhood Education
Janet Grant	Assistant Professor of Foundations of Health/Certificate Program
	Coordinator
April Graziano	Associate Professor of Education
Raul Gutierrez	Assistant Professor of Spanish
Elizabeth Hayward	Assistant Professor of Foundations of Health
Alix Hegeler	Assistant Professor of Visual Arts
Benjamin Hersey	Assistant Professor of English
Jessica Hill	Associate Professor of Economics
Allison Hrovat	Instructor of Human Services
Tara Kavanaugh	Associate Professor of Nursing (ADN)
Joseph Lavoie	Assistant Professor of Computer Information Systems
Naomi Lesley	Associate Professor of English
Rebecca Lewis	Associate Professor of Foundations of Health/Coordinator
Judith Loughrey	Assistant Professor of Nursing (ADN)
Dawn Lovegrove	Instructor of Communications
Jason Maurice	Assistant Professor of Psychology
Kara Moriarty	Instructor of Nursing (ADN)
Emily Rabinsky	Associate Professor of Biology
Donna Rowe	Assistant Professor of Human Services
Nicholas Schwab	Assistant Professor of Mathematics
Rebecca Targove	Assistant Professor of Mathematics
Amy Toulson	Instructor of Biology
Patricia Twining	Instructor of Nursing (ADN)
Matthew Whiton	Instructor of Theater (Scenic & Lighting Design)
Michelle Williams	Associate Professor of Psychology
Jennifer York	Assistant Professor of Veterinary & Animal Science

SUGGESTED MOTION: To approve the appointments and reappointments for the above Non-Unit Professional Staff, MCCC Unit Professional Staff, and Faculty.

HOLYOKE COMMUNITY COLLEGE OFFICE OF THE PRESIDENT

MEMORANDUM

TO: Board of Trustees

FROM: Dr. Christina Royal, President

DATE: March 26, 2019

SUBJECT: Change in Rank

Article XIV of the MCCC Collective Bargaining Agreement allows me to reward individuals with an upgrade in rank, if they:

- have shown evidence of significant relevant professional development;
- have shown significant contributions to the College or community services;
- are in the top 20% of the College faculty in that unit member's most recent two successive student evaluations.
- have been highly effective in their performance in my judgment.

In concurrence with the recommendations made by Mónica Pérez, Interim Vice President for Academic and Student Affairs, I am pleased to recommend the following such awards:

TO ASSISTANT PROFESSOR:

Mary Cornell, Health & Sciences Division Kara Moriarty, Health & Sciences Division Amy Toulson, Science, Engineering, and Math Division

TO ASSOCIATE PROFESSOR:

Thomas Barrup, Science, Engineering, and Math Division Raul Gutierrez, Arts & Humanities Division Elizabeth Hayward, Health & Sciences Division Jason Maurice, Social Sciences Division

TO PROFESSOR:

Jane Burkhardt, Arts & Humanities Division Ellen Majka, Business & Technology Division Steven Winters, Science, Engineering, and Math Division

SUGGESTED MOTION: To approve the recommendations for change in rank as presented.

BOT March 2019 - Attachment IV

HOLYOKE COMMUNITY COLLEGE OFFICE OF THE COMPTROLLER MEMORANDUM

TO: Trustee Finance Committee

FROM: Marcia L. Mitchell, Comptroller

DATE: January 17, 2019

SUBJECT: Second Quarter Statement of Revenues and Expenses (FY 2019)

Attached is the second quarter statement of revenues and expenses for both our state maintenance appropriation and college trust funds covering the period July 1, 2018 through December 31, 2018. I hereby certify that to the best of knowledge and belief all funds expended were in compliance with the rules and regulations for trust funds and state finance law.

Financial Highlights - Overall, total revenues are 2.97% unfavorable (down \$906,270) and total expenses are 0.04% favorable (down \$7,854) compared to the same period in the prior year.

Tuition and Fee (T&F) revenue is 5.87% or \$1,155,231 unfavorable compared to the prior year. This is due to a decline in FTE from prior year of 8.5% in the fall and 7.6% in the spring as of January 14th. This decline is partially offset by a per credit fee increase of 3.1% or a \$10 per credit hour along with an increase of \$5 dollars per credit hour for distance learning (online) courses. The FY19 T&F budget is \$21,966,986; \$459,109 or 2% lower than prior year. Based on the first half T&F decline compared to last year, we are currently projecting T&F revenue to shortfall budget by \$1.2 million.

State Appropriation reflects an increase of 2.89% or \$293,334 is due to timing and fully utilizing available state funds to maximize available cash. Our unrestricted state appropriation is projected to be at the budgeted \$21,347,289.

Private gifts and grants revenue and expense are not reflected in this report. Grant activity has negatively impacted the College in the first half of the year as the state comptroller dictated that state funded grants be accounted for in the state's accounting system that has resulted in funds not being available. Year to date, the College has had to advance approximately \$125,000.

Investment revenue is not reflected in this report. Estimated returns to date are a market loss of \$220,000.

Business and Community Services revenue is favorable to the prior year by 14.13% or \$37,325 principally due to higher testing fees. Revenue is currently at 34.51% of budget.

Administrative Allowance revenue which is derived from indirect cost recovery from grant activity is unfavorable to prior year by 57.25% or \$81,486. This variance is due to timing. The full year is projected to be on budget.

Auxiliary enterprises revenue (bookstore) is comparable to prior year.

Compensation and Benefit expense is 2.89% or \$495,613 favorable to the prior year and is tracking slightly favorable as a percent of budget at 49.72%. Also, due to the state grant funding delay mentioned above the Colleges compensation expense would have been even lower by \$125,000. Last year at this time the first half represented almost 53% of budget. We are analyzing closely our full and part-time staffing to determine opportunities to offset our revenue shortfalls. This may entail delaying or not backfilling open positions and carefully reviewing part-time staffing requests.

Supplies and Services is 10.26% or \$455,910 unfavorable to prior year and are tracking at 49.72% as a percent of budget. While tracking at budgeted levels, we will be investigating eliminating or delaying expenses to offset the revenue shortfall.

Scholarship and Fellowship expenditure is favorable by 25.62% or \$39,317. We are projecting this expense to be on budget.

Auxiliary enterprises expenditure (bookstore) is unfavorable by 2.6% or \$8,240 compared to last year largely due to timing of inventory purchases. We are projecting favorable net results to budget of \$50,000.

Recommended Motion: Move that the Finance Committee recommend to the Board of Trustees to approve the Second Quarter Statement of Revenue and Expenses as presented.



QUARTERLY STATEMENT OF TRUST FUND AND STATE MAINTENANCE APPROPRIATION REVENUE AND EXPENSES

Second Quarter FY 2019 (October 1, 2018 - December 31, 2018)

		С	urrent Year - 201	9	Percent of	1	Prior Year - 2018		Percentage
	Annual Budget	Trust Funds	State Approp.	Total	Budget	Trust Funds	State Approp.	Total	Inc./(Dec.)
Revenues:									
State Appropriation	21,347,289		10,431,786	10,431,786	48.87%		10,138,452	10,138,452	2.89%
Tuition and Fees	21,966,986	18,511,672		18,511,672	84.27%	19,666,903		19,666,903	(5.87%)
Business and Community Service	873,676	301,467		301,467	34.51%	264,142		264,142	14.13%
Admiinistrative Allowance	295,000	60,845		60,845	20.63%	142,331		142,331	(57.25%)
Total educational and general revenues	44,482,951	18,873,984	10,431,786	29,305,770	65.88%	20,073,376	10,138,452	30,211,828	(3.00%)
Auxiliary enterprises (Bookstore)	460,000	265,679		265,679	57.76%	265,891		265,891	(0.08%)
Total Revenues	44,942,951	19,139,663	10,431,786	29,571,449	65.80%	20,339,267	10,138,452	30,477,719	(2.97%)
Expenditures:									
Compensation and Benefits	33,471,697	6,210,476	10,431,786	16,642,262	49.72%	6,999,423	10,138,452	17,137,875	(2.89%)
Supplies and Services	11,137,196	4,899,950		4,899,950	44.00%	4,444,040		4,444,040	10.26%
Scholarship and Fellowship	709,600	192,782		192,782	27.17%	153,465		153,465	25.62%
Total educational and general expenditures	45,318,493	11,303,208	10,431,786	21,734,994	47.96%	11,596,928	10,138,452	21,735,380	(0.00%)
O and a section and D and the	204.544	400.705		400 705	FF 000/	470.470		470 470	4.400/
Compensation and Benefits Supplies and Services	324,514 249,944	180,705 144,108		180,705 144,108	55.68% 57.66%	178,178 138,395		178,178 138,395	1.42% 4.13%
Scholarship and Fellowship	249,944	144,106		144,106	57.86% N/A	136,395		130,395	4.13% N/A
Total Auxiliary enterprises (Bookstore)	574,458	324,813		324,813	56.54%	316,573		316,573	2.60%
Total Expenditures	45,892,951	11,628,021	10,431,786	22,059,807	48.07%	11,913,501	10,138,452	22,051,953	0.04%
Reserve Draw & Revolving Fund	950,000	950,000		950,000		1,500,000		1,500,000	
Net Revenue/(Expense)	0	8,461,642	0	8,461,642	N/A	9,925,766	0	9,925,766	(14.75%)

Summary of Changes to Financial Statements Resulting from the Commonwealth of Massachusetts OPEB Restatement

The following is a summary of the changes to the financial statements previously approved by the Board of Trustees. The net impact of the Restated Postemployment Benefits Other Pension (OPEB) Plan on the HCC's financial position is a decrease of \$2,275,790 in OPEB Liability and an increase of \$2,607,906 in Net Position. The restatement also impacted the Statement of Revenue and Expenses reducing operating expenses by \$38,357 resulting in a corresponding increase in Total Change in Net Position in the current year.

Commonwealth of Massachusetts

Schedule of OPEB Amounts by Employer and Nonemployer Fiscal Year Ended 2018							
	Previous			Restated	Change		
June 30,2016 Net OPEB Liability	\$	21,838,357,000	\$	18,955,600,000	\$	(2,882,757,000)	
June 30,2017 Net OPEB Liability	\$	19,774,929,000	\$	17,484,500,000	\$	(2,290,429,000)	
Total Deffered Outflows of Resource	\$	44,724,919	\$	38,821,038	\$	(5,903,881)	
Total Deffered Inflows of Resources	\$	2,676,816,919	\$	2,091,221,038	\$	(585,595,881)	
Total Employer OPEB Expense	\$	1,034,905,000	\$	1,047,600,000	\$	12,695,000	

KPMG Audit Report of Commonwealth's OPEB Plan Note 3

The Schedule of OPEB Amounts by Employer and Nonemployer has been restated to correct an error in the calculation of net OPEB liability. Specifically, the original calculation did not include projected pay increases for employees in the attribution (allocation) of the acturial present value of projected benefit payments to past and future service.

Holyoke Community College

Holyoke community conege				
Statement of Net Position Year ended Jur	ne 30,2018			
Total Deferred Outflows of Resouces	\$	4,947,707	\$ 4,703,835	\$ (243,872)
NET OPEB liability	\$	19,648,543	\$ 17,372,753	\$ (2,275,790)
Total Non-current Liability	\$	40,429,802	\$ 38,154,012	\$ (2,275,790)
Total Deferred Inflows of Resources	\$	5,160,949	\$ 4,584,961	\$ (575,988)
Unrestricted Net Position	\$	(16,446,982)	\$ (13,839,076)	\$ 2,607,906
Total Net position	\$	33,923,378	\$ 36,531,284	\$ 2,607,906
Statement of Rev and Exp Year ended June 30,2018				
Total Operating Expense:	\$	62,327,696	\$ 62,289,339	\$ (38,357)
Total Change in Net Position	\$	12,351,430	\$ 12,389,787	\$ 38,357

HOLYOKE COMMUNITY COLLEGE

(an agency of the Commonwealth of Massachusetts)

FINANCIAL STATEMENTS AND MANAGEMENT'S DISCUSSION AND ANALYSIS

JUNE 30, 2018

HOLYOKE COMMUNITY COLLEGE

(an agency of the Commonwealth of Massachusetts)

Financial Statements and Management's Discussion and Analysis

June 30, 2018

CONTENTS

Independent Auditors' Report	1-3
Management's Discussion and Analysis (Unaudited)	4-18
Financial Statements:	
Statement of Net Position	19
Statement of Revenue and Expenses	20
Statement of Changes in Net Position	21
Statements of Cash Flows	22-23
Notes to the Financial Statements	24-55
Required Supplementary Information:	
Schedules of the Proportionate Share of the Net Pension Liability (Unaudited)	56
Schedules of Contributions - Pension (Unaudited)	57
Notes to the Required Supplementary Information - SERS (Unaudited)	58-59
Schedule of the Proportionate Share of the Net OPEB Liability (Unaudited)	60
Schedule of Contributions - OPEB (Unaudited)	61
Notes to the Required Supplementary Information - SRBT (Unaudited)	62
Internal Auditors' Report on Internal Control Over Financial Reporting and on Compliance and Other Matters Based on an Audit of Financial Statements Performed in Accordance with	63-64
Government Auditing Standards	03-64

INDEPENDENT AUDITORS' REPORT

To the Board of Trustees of Holyoke Community College Holyoke, Massachusetts

Report on the Financial Statements

We have audited the accompanying financial statements of Holyoke Community College (an agency of the Commonwealth of Massachusetts) (the "College"), which comprise the statement of net position as of June 30, 2018 and the related statements of revenues and expenses, and changes in net position and cash flows for the year then ended, and the related notes to the financial statements.

Management's Responsibility for the Financial Statements

Management is responsible for the preparation and fair presentation of these financial statements in accordance with accounting principles generally accepted in the United States of America; this includes the design, implementation, and maintenance of internal control relevant to the preparation and fair presentation of financial statements that are free from material misstatement, whether due to fraud or error.

Auditors' Responsibility

Our responsibility is to express an opinion on these financial statements based on our audit. We did not audit the financial statements of Holyoke Community College Foundation, Inc. (the "Foundation") as discussed in Note 1. Those statements were audited by other auditors whose report has been furnished to us, and our opinion, insofar as it relates to the amounts included for, is based solely on the report of the other auditors. We conducted our audit in accordance with auditing standards generally accepted in the United States of America and the standards applicable to financial audits contained in *Government Auditing Standards*, issued by the Comptroller General of the United States. Those standards require that we plan and perform the audits to obtain reasonable assurance about whether the financial statements are free from material misstatement.

An audit involves performing procedures to obtain audit evidence about the amounts and disclosures in the financial statements. The procedures selected depend on the auditors' judgment, including the assessment of the risks of material misstatement of the financial statements, whether due to fraud or error. In making those risk assessments, the auditor considers internal control relevant to the entity's preparation and fair presentation of the financial statements in order to design audit procedures that are appropriate in the circumstances, but not for the purpose of expressing an opinion on the effectiveness of the entity's internal control.

Accordingly, we express no such opinion. An audit also includes evaluating the appropriateness of accounting policies used and the reasonableness of significant accounting estimates made by management, as well as evaluating the overall presentation of the financial statements. We believe that the audit evidence we have obtained is sufficient and appropriate to provide a basis for our audit opinion.

Opinion

In our opinion, based on our audit and the report of other auditors, the financial statements referred to above present fairly, in all material respects, the net position of Holyoke Community College as of June 30, 2018 and the respective changes in net position and its cash flows for the year then ended, in conformity with accounting principles generally accepted in the United States of America.

Emphasis of Matters

As discussed in Note 2 to the financial statements, GASB Statement Number 75, Accounting and Financial Reporting for Postemployment Benefits Other Than Pensions, is effective for fiscal year 2018 and required the College to restate beginning net position at July 1, 2017 to recognize its proportionate share of the net postemployment benefits other than pensions obligation determined for the State Retirees' Benefit Trust.

As discussed in Note 2 to the financial statements, we have previously issued an unmodified opinion on the financial statements dated November 27, 2018. Subsequent to the issuance of the financial statements, it was discovered that the calculation of postemployment benefits other than pensions as of June 30, 2018 and July 1, 2017 was misstated.

Our opinion is not modified with respect to these matters.

Required Supplementary Information

Accounting principles generally accepted in the United States of America require that management's discussion and analysis and the required supplementary information as listed in the table of contents be presented to supplement the basic financial statements. Such information, although not a part of the basic financial statements, is required by the Governmental Accounting Standards Board, who considers it to be an essential part of financial reporting for placing the basic financial statements in an appropriate operational, economic, or historical context. We have applied certain limited procedures to the required supplementary information in accordance with auditing standards generally accepted in the United States of America, which consisted of inquiries of management about the methods of preparing the information and comparing the information for consistency with management's responses to our inquiries, the basic financial statements, and other knowledge we obtained during our audit of the basic financial statements. We do not express an opinion or provide any assurance on the information because the limited procedures do not provide us with sufficient evidence to express an opinion or provide any assurance.

Other Reporting Required by Government Auditing Standards

In accordance with *Government Auditing Standards*, we have also issued our report dated November 27, 2018, on our consideration of Holyoke Community College's internal control over financial reporting and on our tests of its compliance with certain provisions of laws, regulations, contracts, and grant agreements and other matters. The purpose of that report is to describe the scope of our testing of internal control over financial reporting and compliance and the results of that testing, and not to provide an opinion on internal control over financial reporting or on compliance. That report is an integral part of an audit performed in accordance with *Government Auditing Standards* in considering Holyoke Community College's internal control over financial reporting and compliance.

Certified Public Accountants Braintree, Massachusetts

November 27, 2018 (except for Management's Discussion and Analysis, Note 2, Note 7, Note 11, Note 14, and Schedule of Proportionate Share of the Net OPEB Liability, as to which the date is XXXXX, XX, XXXX)



(an agency of the Commonwealth of Massachusetts)

Management's Discussion and Analysis

June 30, 2018

(Unaudited)

The following discussion and analysis provides management's view of the financial position of Holyoke Community College (the College) as of June 30, 2018 and 2017, and the results of operations for the years then ended. This analysis should be read in conjunction with the College's financial statements and notes thereto which are also presented in this document.

GASB Statement No. 68 of the Governmental Accounting Standard Board (GASB), Accounting and Reporting for Pensions establishes new standards for how governmental employers that contribute to pension plans report liabilities and plan details on their financial statements. GASB 68 requires that the Commonwealth report its unfunded pension liability on its statements of net position. As permitted by GASB 68, the Commonwealth will report its net pension liability as of 06/30/17 on the FY 2018 statements. The pension plan is a cost sharing multiple-employer plan that pools retirement assets to pay benefits to any participating plan members. GASB 68 requires that pension liabilities and costs must be allocated to participating employers including Holyoke Community College. Holyoke Community College's FY 18 statements reflect the implementation of GASB 68. Please see footnote 13, on page 42.

GASB Statement No. 75 of the Governmental Accounting Standard Board (GASB), Accounting and Reporting for Postemployment Benefits Other Than Pensions completes the previously implemented GASB No. 68 (for pensions) standard for reporting the Commonwealth's unfunded postemployment liabilities on its statements of net position. Please see footnote 14, on page 48.

The College is a public institution of higher education serving approximately 10,749 students, with 124 faculty and 277 staff, as well as part-time faculty and employees. The campus is located in Holyoke, Massachusetts. The College offers more than 80 programs of study leading to an associate's degree, certificate programs and noncredit programs.

Financial Highlights

• At June 30, 2018, the College's assets of \$81,613,298 and deferred outflows of resources of \$4,703,835, totaling \$86,317,133 exceeded its liabilities of \$45,200,88 and deferred inflows of resources of \$4,584,961 by \$36,531,284. At June 30, 2017, the College's assets of \$72,471,652 and deferred outflows of resources of \$3,140,013, totaling \$75,611,665 exceeded its liabilities of \$47,280,198 and deferred inflows of resources of \$4,189,970 by \$24,141,497. These resulting net position are summarized into the following categories:

		<u>2018</u>	<u>2017</u>
Net invested in capital asse	ets	\$ 49,533,521	\$ 35,120,301
Restricted, expendable		836,839	639,835
Unrestricted		 (13,839,076)	 (11,618,639)
Tot	tal net position	\$ 36,531,284	\$ 24,141,497

(an agency of the Commonwealth of Massachusetts)

Management's Discussion and Analysis

June 30, 2018 and 2017

(Unaudited)

- The Restricted, expendable net position may be expended at the discretion of the Board of Trustees, but only for the purposes for which the donor or grantor intended.
- Total Net Position reflects the impact of the College's portion of the Commonwealth's unfunded pension liability of \$8,931,979 in FY18, and \$9,496,282 in FY17. Significantly impacting the College's net position in FY 2018 is the recognition of unfunded postemployment benefits other than pensions in the amount of \$17,372,753. The College's Beginning Net Position was restated and reduced by \$16,458,761 in Fiscal 2018 for the prior year restatement.
- The FY18 increase is attributable to a capital appropriation of \$12,525,294. The increase was negatively impacted by unfunded liabilities expenses (net) of \$245,156 for pensions and \$824,666 for postemployment benefits other than pensions, totaling \$1,069,822. The impact of the current year's postemployment benefits was offset by \$1,088,178 of investment gains. These combined impacts delivered an increase in the College's Net Position of \$12,389,787. The FY17 increase is the result of a \$5.3 million increase in capital appropriations due ongoing capital projects the energy project and the renovation of the Marieb building as well as the positive impact of net investment income of \$1.5 million. More information can be found in the capital assets discussion in this report and footnote 6 on page 37.
- The Holyoke Community College Life Sciences Grant contributed \$3.2 million towards the increase in capital as part of the Marieb Building renovations and the "Clean Room" training facility. The project will be completed for occupancy in the fall of 2018.
- The Holyoke Community College Campus Center is undergoing a major renovation. The project is expected to be completed in the spring of 2019 for occupancy in the fall of 2019. The entire project is budgeted at \$43.5 million dollars with project-to-date expenditures of \$12.5 million in fiscal 2018 and \$2.8 million in fiscal 2017.
- The Holyoke Community College/MGM Culinary Arts Institute in downtown Holyoke opened in the fall 2017. The Institute is supported by a combination of state, federal and private funding estimated at approximately \$6.7 million. The total project cost is supported by \$1.55 million construction grant to the Foundation from the U.S. Department of Commerce, a \$1.75 million equipment grant from the Massachusetts Executive Office of Housing and Economic Development, \$400,000 from the City of Holyoke through the City's surrounding communities agreement with MGM, \$100,000 directly from MGM, and \$2.9 million from HCC and the HCC Foundation. The College will lease the space, approximately 19,888 square feet in a former industrial building in the Holyoke Innovation

(an agency of the Commonwealth of Massachusetts)

Management's Discussion and Analysis

June 30, 2018 and 2017

(Unaudited)

District, from the HCC Foundation. During the first two years of occupancy, the rent will include the College's financial contribution of \$1.9 million to the construction of the space, paid as supplemental rent. The facility includes a production kitchen, demonstration kitchen, bakery lab, hot lab, dining room, and laundry area, along with classrooms, offices, conference space and various support spaces.

Overview of the Financial Statements

The College's financial statements comprise two primary components: 1) the financial statements and 2) the notes to the financial statements. Additionally, the financial statements focus on the College as a whole, rather than upon individual funds or activities.

In May 2002, GASB issued Statement No. 39 of the Governmental Accounting Standards Board (GASB), *Determining Whether Certain Organizations are Component Units (an amendment of GASB 14)*. GASB 39 establishes new criteria for evaluating the need to include component units of the College. The College adopted GASB 39 as of July 1, 2003.

The Holyoke Community College Foundation (Foundation) is a legally separate tax-exempt component unit of Holyoke Community College. The Foundation acts primarily as a fund-raising organization to supplement the resources that are available to the College in support of its programs. The board of directors of the Foundation is self-perpetuating and primarily consists of graduates and friends of the College. Although the College does not control the timing or the amount of receipts from the Foundation, the majority of resources received or held by the Foundation are restricted to the activities of the College by the donors. Because these resources held by the Foundation can only be used for the benefit of the College, the Foundation is considered a component unit of the College and is discretely presented in the College's financial statements.

Management's Discussion and Analysis is required to focus on the College, not its component unit.

The Financial Statements

The financial statements are designed to provide readers with a broad overview of the College's finances and are comprised of three basic statements.

The Statement of Net Position presents information on all of the College's assets and liabilities, with the difference between the two reported as net position. Over time, increases or decreases in net position may serve as a useful indicator of whether the financial position of the College is improving or deteriorating.

(an agency of the Commonwealth of Massachusetts)

Management's Discussion and Analysis

June 30, 2018 and 2017

(Unaudited)

The Statement of Revenues and Expenses presents information showing how the College's net position changed during the most recent fiscal year. All changes in net position are reported as soon as the underlying event giving rise to the change occurs, regardless of the timing of related cash flows. Thus, revenues and expenses are reported in this statement for some items that will only result in cash flows in future fiscal periods (e.g. the payment for accrued compensated absences, or the receipt of amounts due from students and others for services rendered).

The Statement of Cash Flows is reported on the direct method. The direct method of cash flow reporting portrays net cash flows from operations as major classes of operating receipts (e.g. tuition and fees) and disbursements (e.g. cash paid to employees for services). The Government Accounting Standards Board (GASB) Statements 34 and 35 require this method to be used. In accordance with GASB 39, the Foundation is not required to present the Statement of Cash Flows.

The financial statements can be found on pages 19-23 of this report.

Holyoke Community College reports its activity as a business-type activity using the full accrual measurement focus and basis of accounting. The College is a component unit of the Commonwealth of Massachusetts. Therefore, the results of the College's operations, its net position and cash flows are also summarized in the Commonwealth's Comprehensive Annual Financial Report in its government-wide financial statements.

Notes to the Financial Statements

The notes provide additional information that is essential to a full understanding of the data provided in the financial statements. The notes provide information regarding both the accounting policies and procedures the College has adopted, as well as additional detail of certain amounts contained in the financial statements. The notes to the financial statements can be found on pages 24-55 of this report.

(an agency of the Commonwealth of Massachusetts)

Management's Discussion and Analysis

June 30, 2018 and 2017

(Unaudited)

Financial Analysis

As noted earlier, net position may serve over time as a useful indicator of the College's financial position. The College's assets exceeded liabilities by and \$36,531,284 and \$24,141,497 at the close of FY18 and FY17, respectively. There was a restatement of FY17 to reflect the Postemployment Other than Pensions unfunded liability reducing the excess by \$16,458,761 to \$24,141,497.

The increase was negatively impacted by unfunded liabilities expenses (net) of \$245,156 for pensions and \$824,666 for postemployment benefits other than pensions. These combined impacts delivered an increase in the College's Net Position of \$12,389,787.

The largest portion of the College's net position reflects its investment in capital assets (e.g., land, buildings, machinery, and equipment); less any related debt used to acquire those assets that are still outstanding. In FY18, investment in capital assets totaled \$49,533,521 or 57.22% of total assets. The College uses these capital assets to provide services to students, faculty, administration, and the community. Consequently, these assets are not available for future spending. Although the College's investment in its capital assets is reported net of related debt, it should be noted that the resources needed to repay this debt must be provided from other sources, since the capital assets themselves cannot be used to liquidate these liabilities. Also, in addition to the debt noted above, which is reflected in the College's financial statements, the Commonwealth of Massachusetts regularly provides financing for certain capital projects through the issuance of general obligation bonds. These borrowings by the Commonwealth are not reflected in these financial statements.

The restricted portion of the College's net position represents resources that are subject to external restrictions on how they must be used. In FY18, restricted net position totaled \$836,839 or 1.0% of total assets. In FY17, restricted net position totaled \$639,835 or 0.9% of total assets.

Unrestricted net position reflects the impact of unfunded pension and postemployment benefits totaling \$26,304,732. The accumulated impact of the GASB 68 and 75 postemployment benefit accounting on net position is \$8.9 million for pensions and \$17.3 million for other postemployment benefits for a total of \$26.2 million. In FY18, unrestricted net position is a negative \$13,839,076 and FY17 is restated from \$4,840,122 to a negative \$11,618,639.

The College's net position increased \$12,389,787 in fiscal 2018 and \$6,042,439 in fiscal year 2017 before the implementation of GASB 75. The implementation of GASB 75 resulted in a restatement to decrease net position by \$16,458,761 in the fiscal 2017 financial statement presentation.

(an agency of the Commonwealth of Massachusetts)

Management's Discussion and Analysis

June 30, 2018 and 2017

(Unaudited)

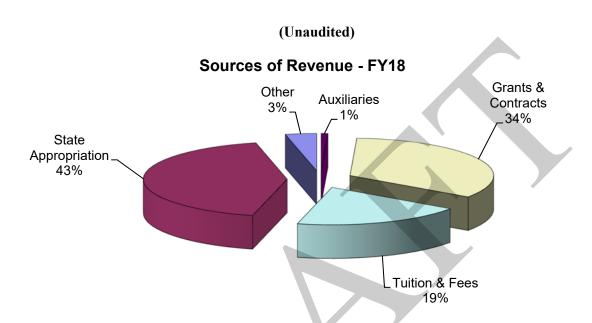
The schedule below provides a summary of Changes in Net Position.

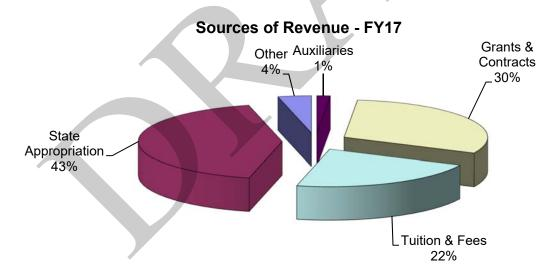
	Year ended	June 30
Changes in Net Position	2018	2017
Operating revenues:		
Tuition and fees, net of tuition waivers, and remissions	\$ 11,959	13,573
Other operating sources	 22,741	20,895
Total operating revenues	34,700	34,468
Operating expenses	62,289	61,702
Net operating loss	(27,589)	(27,234)
Nonoperating revenues (expenses):		
State appropriation	26,612	26,694
Other nonoperating income (expenses)	 842	1,260
Total nonoperating revenues	27,454	27,954
Income (loss) before other revenues,		
expenses, gains, or losses	 (135)	720
Capital revenues (expenses):		
State capital appropriations	 12,525	5,322
Net capital revenues	12,525	5,322
Increase (decrease) in net position	12,390	6,042
Net position:		
Beginning of year	 24,141	18,099
End of year	\$ 36,531	24,141

(an agency of the Commonwealth of Massachusetts)

Management's Discussion and Analysis

June 30, 2018 and 2017





(an agency of the Commonwealth of Massachusetts)

Management's Discussion and Analysis

June 30, 2018 and 2017

(Unaudited)

Revenue from all sources (excluding capital appropriations) totaled \$62,400,471 and \$62,684,257 in FY18 and FY17, respectively.

Highlights of revenue include:

- State appropriations, which include the cost of fringe benefits (excluding capital appropriations), totaled \$26,611,846 and \$26,693,503 in FY18 and FY17, respectively, and amount to 42.6% of all revenue in FY18 and FY17. In FY18, the State Appropriation decreased \$81,657 or 0.31% from prior year. In FY17, the appropriation increased \$1,933,690 or 7.8% from prior year.
- The category tuition and fees represents approximately 50% of our unrestricted revenue and totaled \$23,328,820 and \$23,681,147 in FY18 and FY17, respectively. Of this amount, \$11,370,193 and \$10,108,440 are tuition and fees paid by various financial aid programs including local funds designated by the College. In FY18, tuition and fees per credit hour were increased \$5 or 2.8%; this increase was substantially offset by a 5.1% decline in credit hours enrollment, resulting in a net 1.5% decrease before allowances and discounts. In FY17, tuition and fees per credit hour were increased \$14 or 10.2%; this increase was substantially offset by a 7.1% decline in credit enrollment, resulting in a net 1.5% increase before allowances and discounts.
- A 6% decline in enrollment is anticipated for the coming year and the decline is expected to be offset by a \$10 per credit hour Tuition and Fee increase.
- The category Grants and Contracts totaled \$21,170,284 and \$19,132,374 in FY18 and FY17 respectively, of which \$12,717,168 and \$11,492,940 was state and federal student financial aid. Grants and contracts for college programs were \$8,453,116 in FY18 and \$7,639,434 in FY17. In FY18, the increase is attributable to recognition of \$3.2 million in grant income from MA Life Sciences Center for the renovation of Marieb that exceeded the culinary equipment grant in the prior year. The increase in FY17 is due to a state grant for culinary equipment for \$1.5 million and an HCC Foundation gift to the college of \$1.1 million of which \$750K is for the Marieb Building Life Sciences project equipment.

(an agency of the Commonwealth of Massachusetts)

Management's Discussion and Analysis

June 30, 2018 and 2017

(Unaudited)

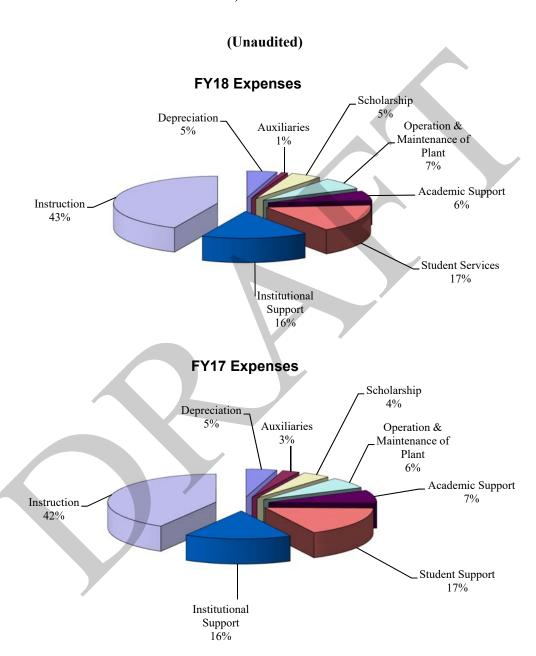
- Auxiliary enterprises revenue is comprised principally of College bookstore operation, and is reported net of sales that are paid by financial aid. Auxiliary revenue totaled \$476,340, and \$938,152 in FY18 and FY17, respectively. Not included in these amounts are sales paid by financial aid of \$191,124 in FY18 and \$718,265 in FY17 in sales paid by financial aid. Half-way through FY17, the College Store model changed from on-ground book sales to on-line book sales through a bookseller. This was primarily driven by the relocation of the College Store to temporary space while the renovation of the Campus Center takes place through the spring of 2019. The change in model will substantially decrease Auxiliary enterprises revenue, as the revenue received from online book sales will be limited to commissions from those sales, plus the sales of educational supplies, incidentals and convenience items at the on-ground store. Sales decreased by \$461,812 and \$401,509 in FY18 & FY17.
- Other sources of revenues in this discussion include the Other Sources reported under Operating Revenues, in the Statement of Revenues and Expenses, and represents Sales and Services of Educational Departments and Commissions. Other operating revenues amounted to \$1,095,196 and \$824,220 in FY18 and FY17, respectively.



(an agency of the Commonwealth of Massachusetts)

Management's Discussion and Analysis

June 30, 2018 and 2017



(an agency of the Commonwealth of Massachusetts)

Management's Discussion and Analysis

June 30, 2018 and 2017

(Unaudited)

Highlights of expenditures include:

In the current year, the College had a postemployment benefit expense of \$1,376,937, resulting from the College's allocation of the Commonwealth's Net Pension and Other Postemployment Benefit Liability impacting all expense categories except Scholarships and Depreciation. The following program expense category results are as follows:

- *Instruction and Academic Support* in the current year costs increased \$371,207 was due to increased Postemployment Other than Pensions Benefit costs of \$490,178.
- Scholarships (payments directly to students) in the current year increased \$425,527. The is principally due to Pell federal grant increasing \$901,119 with approximately half of the increase being applied to tuition and fees. In FY17, the amount decreased by \$328,382 primarily due to Pell awards decreasing \$1.4 million. This reduction was offset by other federal local aid, and the amount applied towards tuition and fees increasing by \$659,829 compared to last year.
- *Operation and maintenance of plant* increased by \$530,950 in the current year, primarily due to higher energy and construction costs. In FY17, this category decreased by \$162,212, primarily due to open positions.
- *Institutional support* increased by \$415,125 in the current year principally due to amortized rent for the new Culinary Arts Institute totaling \$235,848 and postemployment benefit costs other than pensions of \$125,684. In FY17, this category increased by \$755,261 due to workers compensation charges increasing by \$303,298, fringe benefit costs increasing by \$172,267, Campus Center project expenses, maintenance and public safety overtime, collective bargaining increases, and student account write-offs accounted for the balance of the increase.

Expenditure classifications are defined below:

- *Instruction*—costs directly related to the classroom, i.e., faculty salaries, instructional supplies, and equipment.
- Academic support—academic computing, library, academic administration.

(an agency of the Commonwealth of Massachusetts)

Management's Discussion and Analysis

June 30, 2018 and 2017

(Unaudited)

- *Student services*—Admissions, Registrar, and Financial Aid offices, as well as counseling, tutoring, interpreters and athletics.
- *Scholarships*—all student aid including federal, state, and private grants, i.e., Pell, S.E.O.G., Mass State Cash Grants and Mass State Scholarship which was not used to pay tuition and fees.
- *Public services*—includes funds expended for activities established primarily to provide non-instructional service programs to individuals and groups external to the institution.
- *Operation and maintenance of plant*—all costs of operating and direct maintenance of the physical plant and grounds.
- *Institutional support*—President's office, business operations, development office, and all other administrative functions including campus police.
- Auxiliary—Bookstore. Because dining services is operated by a private contractor, any expenses related to this activity are categorized under Institutional Support.

Non-operating Revenues and Expenses

For non-operating revenues and expenses, the Commonwealth's unrestricted appropriation decreased \$104,892, or 0.4% in FY18, and increased \$1,747,245, or 7.1% in FY17. The unrestricted state appropriation is the primary funding provided by the Commonwealth to support the operation of the College.

Investment gains were \$1,088,178, and \$1,523,301 in FY18 and FY17, respectively.

Loss from Operations

Due to the nature of public higher education, institutions incur a loss from operations. The Commonwealth's Board of Higher Education sets tuition. The College sets fees and other charges. Commonwealth appropriations to the College make up the loss from operations not covered by tuition and fees. The College, with the purpose of balancing educational and operational needs with tuition and fee revenue, approves budgets to adequately manage the operation of the institution taking into consideration such issues as physical plant maintenance, delivery of instruction and student services, long range plans, and enrollment growth.

(an agency of the Commonwealth of Massachusetts)

Management's Discussion and Analysis

June 30, 2018 and 2017

(Unaudited)

The following schedule presents the College's incurred losses from operations for the fiscal years ended June 30, 2018, and 2017 before pension adjustment:

		Year ende	ed June 30
	_	2018	2017
Tuition and fee revenue	\$	11,958,627	13,572,707
Other revenue		22,741,820	20,894,746
Operational expenses	_	(62,289,339)	(61,701,802)
Operating loss		(27,588,892)	(27,234,349)
Commonwealth direct appropriations, fringe benefits for employees on the Commonwealth's payroll, net of remitted			
tuition to the Commonwealth		26,611,846	26,693,503
Other nonoperating revenues, net	_	841,539	1,260,579
Net change before capital	\$_	(135,507)	719,733
appropriations	_		

Capital Assets and Debts of the College

Capital Assets

The College's investment in capital assets as of June 30, 2018 and 2017 amounts to \$49,533,521 and \$35,120,301, respectively, net of accumulated depreciation. This investment in capital assets includes land, buildings (including improvements), furnishings, and equipment (including the cost of capital leases). Investment in capital assets increased by \$14,413,220 or 41.0% in FY18 and by \$6,561,964 or 22.9% in FY17.

The College will use operating funds and proceeds from bond financing to invest in capital projects that enhance student services and learning.

The College has been awarded a \$3,800,000 grant from Massachusetts Center for Life Sciences to renovate 13,000 square feet of space in the Marieb building to create a Center for Life Sciences. The Center for Life Sciences is a \$4,550,000 project that will include the only clean room in Western Massachusetts to support training for students, faculty, and industry partners. The schematic design of the project began during the summer of 2015, construction started in the third calendar quarter of 2017 with occupancy fall 2018.

(an agency of the Commonwealth of Massachusetts)

Management's Discussion and Analysis

June 30, 2018 and 2017

(Unaudited)

In August of 2015, Governor Baker announced that the state would fund \$2,500,000 for the design phase of improvements to the Campus Center. Additional funds of approximately \$8,500,000 were approved in March of 2016 to move the project forward. The construction will include new exterior sheathing, new windows and doors, and new mechanical and electrical systems. Once the campus center is completed it will house the college store, admissions, student activities, testing and advising services, and expanded cafeteria seating and food service area. This overall \$43,500,000 project began during summer of 2017, and substantial completion is expected in April of 2019, with occupancy completed for operations beginning fall semester of 2019.

The Massachusetts Department of Capital Maintenance & Management (DCAMM) and Holyoke Community College are collaborating on an Accelerated Energy Program for the campus. The total cost of the project is approximately \$6.2 million. Holyoke Community College has pledged to reimburse DCAMM \$3.0 million of the total project cost over the next 20 years with the funds realized from energy cost savings. The project includes a new energy management system and new mechanical equipment including digital variable air volume controllers, pump motors, and related controls. The project also includes LED lighting upgrades, and a hybrid solar voltaic/hot water system.

All capital asset purchases are budgeted in the College's annual spending plan, which is approved by the board of trustees. Additional information about the College's capital assets can be found in note 6 on page 36 of this report.

Long-Term Liabilities

In preparation for the acquisition and renovation of the new Center for Health Education, the College borrowed \$7 million in October 2012 through the Massachusetts Development Finance Agency (MDFA). The bonds will be paid over a twenty-year period.

The College retired in FY13 the 2003 Series Bond balance of \$3,600,000 with the proceeds from the 2012 MDFA Revenue Bonds. The College carries debt balances of \$7,725,000 for the 2012 series MDFA Revenue Bond, and \$4,540,368 for compensated absences and workers compensation. The accrual for compensated absences consists of the long-term portion of sick and vacation pay relating to employees on the College's payroll.

Finally, the college will be paying off the \$3.0 million energy improvements loan from the Commonwealth over the next 20 years at 4.0% interest beginning in FY19.

(an agency of the Commonwealth of Massachusetts)

Management's Discussion and Analysis

June 30, 2018 and 2017

(Unaudited)

Economic Factors and Next Year's Tuition and Student Fee Rates

The Governor and Legislature continue to strive to support public higher education in Massachusetts by increasing funding to the College in FY17 by \$1.7 million and providing level funding in FY18 increasing by \$104 thousand. Tuition and Fees were increased \$5 per credit hour in FY18 and \$14 per credit hour in FY17 in order to balance the budget. The College continues to be conservative in hiring only personnel essential for student services, purchase only necessary supplies and identify other costs savings. The college continues to investigate new ways to meet capital funding demands. The Board of Trustees, in FY15, approved a \$1,000,000 transfer from college reserves to set up a Capital Project Revolving Fund. Funding utilized from the revolving fund will be repaid over a 10-year period. Funds repaid to the revolving fund are utilized for additional capital projects.

For fiscal year 2019, the Board of increased the Educational Service Fee by \$10 to \$193 per credit hour maintaining the Colleges positon among Massachusetts Community Colleges. For FY17, the Board of Trustees made a strategic decision to move the college out of the lowest-cost quartile of the Massachusetts Community College system by increasing the Educational Service Fee by \$14 to \$150 per credit hour. The College will continue to strive to make educational opportunities affordable to all who seek them while simultaneously working to raise sufficient revenues to support the mission of the institution.

Requests for Information

This financial report is designed to provide a general overview of the College's finances for all those with an interest in the College's finances. Questions concerning any of the information provided in this report or requests for additional financial information should be addressed to the Office of the Vice President for Administration and Finance, Holyoke Community College, 303 Homestead Avenue, Holyoke, Massachusetts 01040.

(an agency of the Commonwealth of Massachusetts)

Statement of Net Position

June 30, 2018

Assets and	l Deferre	l Outflows (of Resources
------------	-----------	--------------	--------------

	Primary	Component
	Government	<u>Unit</u>
	2018	2018
Assets:	College	Foundation
Current Assets:		
Cash and equivalents Cash held by State Treasurer	\$ 1,541,649 405,450	\$ 1,183,535 -
Cash held by DCAMM	1,369,164	_
Short-term investments	75,572	170.005
Accounts receivable, net Due from Foundation	4,190,518 859,569	179,865
Prepaid expenses and other current assets	191,641	6,582
Total Current Assets	8,633,563	1,369,982
Non-Current Assets:	12 207 217	12 201 770
Long-term investments Prepaid rent	12,307,217 600,743	13,381,778
Pledges receivable	-	26,588
Capital assets, net of accumulated depreciation	60,071,775	5,451,954
Total Non-Current Assets	72,979,735	18,860,320
Deferred Outflows of Resources:	2 555 225	
Pension related, net OPEB related, net	2,575,227 2,128,608	-
Total Deferred Outflows of Resources		
	4,703,835	6 20 220 202
Total Assets and Deferred Outflows of Resources	<u>\$ 86,317,133</u>	\$ 20,230,302
Liabilities, Deferred Inflows of Resources and Net Posi	tion	_
Current Liabilities:		
Line of credit Accounts payable and accrued liabilities	\$ - 923,019	\$ 2,500,000 8,260
Accounts payable and accorded habilities Accrued payroll	2,192,381	-
Compensated absences and other	2,796,194	-
Accrued interest payable Student deposits and unearned revenues	40,536 413,070	-
Due to College	-	859,569
Funds held for others Current portion of note payable	66,075 100,601	-
Current portion of bonds payable	515,000	
Total Current Liabilities	7,046,876	3,367,829
Non-Current Liabilities:		
Compensated absences and other	1,744,174	-
Unearned rent revenue Net pension liability	8,931,979	600,743
Net OPEB liability	17,372,753	-
Long-term portion of note payable Long-term portion of bonds payable	2,895,106 7,210,000	-
Total Non-Current Liabilities	38,154,012	600,743
Total Liabilities	45,200,888	3,968,572
Deferred Inflows of Resources:	43,200,000	3,700,372
Pension related, net	1,358,968	-
OPEB related, net Governmental voluntary nonexchange transaction	2,039,282 1,186,711	-
Total Deferred Inflows of Resources	4,584,961	
Net Position:	4,304,701	
Net investment in capital assets	49,533,521	2,951,954
Restricted:		E (39 E43
Nonexpendable Expendable	836,839	5,628,743 5,683,159
Unrestricted	(13,839,076)	1,997,874
Total Net Position	36,531,284	16,261,730
Total Liabilities, Deferred Inflow of Resources and Net Position	<u>\$ 86,317,133</u>	<u>\$ 20,230,302</u>

See accompanying notes to the financial statements.

(an agency of the Commonwealth of Massachusetts)

Statement of Revenues and Expenses

For the Year Ended June 30, 2018

	Primary <u>Government</u>	Component <u>Unit</u>
	2018 <u>College</u>	2018 Foundation
Operating Revenues: Tuition and fees	\$ 23,328,820	\$ -
Less: scholarship allowances	(11,370,193)	J
Net student fees	11,958,627	
Federal, state, local and private grants	11,500,027	
and contracts	21,170,284	1,735,879
Auxiliary enterprises, net	476,340	-
Other operating revenues	1,095,196	66,411
Total Operating Revenues	34,700,447	1,802,290
Operating Expenses:	26,020,050	220.665
Instruction	26,929,058	229,665
Academic support Student services	3,661,044 10,352,829	-
Scholarships	3,024,101	348,683
Operation and maintenance of plant	4,529,545	340,003
Institutional support	10,254,300	663,889
Depreciation and amortization	2,928,206	284,616
Auxiliary enterprises	610,256	_
Total Operating Expenses	62,289,339	1,526,853
Net Operating Loss	(27,588,892)	275,437
Non-Operating Revenues (Expenses):		
State appropriations - unrestricted	26,485,159	-
State appropriations - restricted	126,687	-
Net investment income	1,088,178	1,299,135
Interest expense	(246,639)	-
Gifts and contributions		722,088
Net Non-Operating Revenues	27,453,385	2,021,223
Change in Net Position Before Capital Appropriations	(135,507)	2,296,660
Capital appropriations	12,525,294	
Total Change in Net Position	<u>\$ 12,389,787</u>	<u>\$ 2,296,660</u>

See accompanying notes to the financial statements.

(an agency of the Commonwealth of Massachusetts)

Statement of Changes in Net Position

For the Year Ended June 30, 2018

College

	Investment in Capital <u>Assets, Net</u>	Restricted <u>Nonexpendable</u>	Restricted Expendable	<u>Unrestricted</u>	<u>Total</u>
Balance at June 30, 2017, as previously stated	\$ 35,120,301	\$ -	\$ 639,835	\$ 4,840,122	\$ 40,600,258
Prior period adjustment - See Note 2				(16,458,761)	(16,458,761)
Balance, June 30, 2017 as restated	35,120,301	-	639,835	(11,618,639)	24,141,497
Change in net position for 2018	14,413,220		197,004	(2,220,437)	12,389,787
Balance, June 30, 2018	<u>\$ 49,533,521</u>	<u>s -</u>	<u>\$ 836,839</u>	<u>\$ (13,839,076)</u>	<u>\$ 36,531,284</u>
		<u>Foun</u>	<u>dation</u>		
	Investment in Capital <u>Assets, Net</u>	Foun Restricted Nonexpendable	Restricted Expendable	Unrestricted	<u>Total</u>
Balance at June 30, 2017, as previously stated	in Capital	Restricted	Restricted	<u>Unrestricted</u> \$ 1,769,621	Total \$ 12,982,723
Balance at June 30, 2017, as previously stated Prior period adjustment - See Note 2	in Capital <u>Assets, Net</u>	Restricted Nonexpendable	Restricted Expendable		
, , ,	in Capital Assets, Net \$ 546,572	Restricted Nonexpendable	Restricted Expendable		\$ 12,982,723
Prior period adjustment - See Note 2	in Capital <u>Assets, Net</u> \$ 546,572 982,347	Restricted Nonexpendable \$ 5,474,094	Restricted Expendable \$ 5,192,436	\$ 1,769,621	\$ 12,982,723 982,347

 $See\ accompanying\ notes\ to\ the\ financial\ statements.$

(an agency of the Commonwealth of Massachusetts)

Statements of Cash Flows

For the Year Ended June 30, 2018

	2018
	College
Cash Flows from Operating Activities:	
Tuition and fees	\$ 12,166,648
Grants and contracts	18,961,312
Payments to suppliers	(10,126,411)
Payments to employees	(38,837,987)
Payments to students	(3,024,101)
Other cash receipts	719,425
Net Cash Applied to Operating Activities	(20,141,114)
Cash Flows from Non-Capital Financing Activities:	
State appropriations	20,335,596
Tuition remitted to the State	(630,413)
Net Cash Provided by Non-Capital Financing Activities	19,705,183
Cash Flows from Capital and Related Financing Activities:	
Purchases of capital assets	(4,889,102)
Principal paid on debt	(515,000)
Interest on debt	(249,342)
Net Cash Applied to Capital and Related Financing Activities	(5,653,444)
Cash Flows from Investing Activities:	
Proceeds from sales and maturities of investments	2,571,320
Purchases of investments	(305,967)
Interest on investments	232,217
Net Cash Provided by Investing Activities	2,497,570
Net Decrease in Cash and Equivalents	(3,591,805)
Cash and Equivalents, Beginning of Year	6,908,068
Cash and Equivalents, End of Year	<u>\$ 3,316,263</u>

(an agency of the Commonwealth of Massachusetts)

Statements of Cash Flows - Continued

For the Year Ended June 30, 2018

	2018
	<u>College</u>
	•
Reconciliation of Net Operating Loss to Net Cash	
Applied to Operating Activities:	
Net operating loss	\$ (27,588,892)
Adjustments to reconcile net operating loss to net cash	
applied to operating activities:	
Depreciation	2,928,206
Fringe benefits provided by the State	6,906,662
Net pension activity	245,156
Net OPEB activity	824,666
Governmental voluntary nonexchange transaction	(2,326,297)
Bad debts	275,925
Changes in assets and liabilities:	
Accounts receivable, net	5,364
Due from Foundation	296,237
Prepaid expenses and other current assets	366,564
Prepaid rent	(600,743)
Accounts payable and accrued liabilities	(365,493)
Accrued employee compensation and benefits	(4,177)
Funds held for others	1,346
Students' deposits and unearned revenues	(1,105,638)
Net Cash Applied to Operating Activities	<u>\$ (20,141,114)</u>
Decempilistical Cook and Equivalents to the	
Reconciliation Cash and Equivalents to the Statement of Net Position, End of Year	
	0 1 5 41 6 40
Cash and equivalents Cash held by State Treasurer	\$ 1,541,649 405,450
Cash held by DCAMM	1,369,164
Cash field by DCAIVIN	1,507,104
Total Cash and Equivalients	<u>\$ 3,316,263</u>
Non-Cash Transactions:	
Fringe benefits provided by the State	\$ 6,906,662
Capital appropriation	\$ 12,525,294
• • • •	

See accompanying notes to the financial statements.

(an agency of the Commonwealth of Massachusetts)

Notes to the Financial Statements

June 30, 2018

Note 1 - Summary of Significant Accounting Policies

Organization

Holyoke Community College (the "College") is a state-supported comprehensive community college that offers a quality education leading to associate degrees in arts and sciences as well as one-year certificate programs. With its main campus located in Holyoke, Massachusetts, along with other satellite campuses, the College provides instruction and training in a variety of liberal arts, allied health, engineering technologies and business fields of study. The College also offers evening, weekend and web-based credit and noncredit courses, as well as community service programs. The College is accredited by the New England Association of Schools and Colleges.

Basis of Presentation

The accompanying financial statements have been prepared using the economic resources measurement focus and the accrual basis of accounting in accordance with the United States of America generally accepted accounting principles, as prescribed by the Governmental Accounting Standards Board ("GASB").

Revenues are recorded when earned and expenses are recorded when a liability is incurred, regardless of the timing of related cash flows. Grants and similar items are recognized as revenue as soon as all eligibility requirements have been met. The College's policy for defining operating activities in the statement of revenues and expenses are those that generally result from exchange transactions such as the payment received for services and payment made for the purchase of goods and services. Certain other transactions are reported as non-operating activities. These non-operating activities include the College's operating and capital appropriations from the Commonwealth of Massachusetts (the "Commonwealth"), net investment income/(loss), gifts, and interest expense.

Holyoke Community College Foundation (the "Foundation") is a legally separate tax-exempt entity. The Foundation acts primarily as a fund-raising organization to supplement the resources that are available to the College in support of its programs. The Board of the Foundation is self-perpetuating and primarily consists of graduates and friends of the College. Although the College does not control the timing or the amount of receipts from the Foundation, the majority of resources received or held by the Foundation are restricted to the activities of the College by the donors. Because these resources held by the Foundation can only be used by or are for the benefit of the College, the Foundation is considered a component unit of the College and is discretely presented in the College's financial statements.

(an agency of the Commonwealth of Massachusetts)

Notes to the Financial Statements - Continued

June 30, 2018

Note 1 - Summary of Significant Accounting Policies - Continued

Basis of Presentation - continued

In reliance on the guidance issued by the Massachusetts Department of Higher Education, the College and its discretely presented component unit have classified the prior matching contributions from the Commonwealth of Massachusetts to the Endowment Incentive Program, as well as the underlying gift from the donor, in accordance with either the donor's original intent or this previously issued guidance. Accordingly, these amounts may be classified as restricted nonexpendable, restricted expendable, or unrestricted.

Complete financial statements for the Foundation can be obtained from Holyoke Community College Foundation, 303 Homestead Avenue, Holyoke, MA 01040.

Net Position

Resources are classified for accounting purposes into the following four net position categories:

<u>Net investment in capital assets</u>: Capital assets, net of accumulated depreciation, and outstanding principal balances of debt attributable to the acquisition, construction, repair, or improvement of those assets.

<u>Restricted - nonexpendable</u>: Net position subject to externally imposed conditions such that the College must maintain them in perpetuity.

<u>Restricted - expendable</u>: Net position whose use is subject to externally imposed conditions that can be fulfilled by the actions of the College or by the passage of time.

<u>Unrestricted</u>: All other categories of net position. Unrestricted net position may be designated by actions of the College's Board of Trustees.

The College has adopted a policy of generally utilizing restricted – expendable funds, when available, prior to unrestricted funds.

Trust Funds

In accordance with the requirements of the Commonwealth of Massachusetts, the College's operations are accounted for in several trust funds. All of these trust funds have been consolidated and are included in these financial statements.

Cash and Equivalents

The College has defined cash and equivalents to include cash on hand, demand deposits, and cash and deposits held by state agencies on behalf of the College.

(an agency of the Commonwealth of Massachusetts)

Notes to the Financial Statements - Continued

June 30, 2018

Note 1 - Summary of Significant Accounting Policies - Continued

Cash held by DCAMM

Cash held by the Massachusetts Division of Capital Asset Management and Maintenance ("DCAMM") for specific projects.

Investments

Investments in marketable securities are stated at fair value.

Dividends, interest and net gains or losses on investments of endowments and similar funds are reported in the statement of revenues and expenses. Any net earnings not expended are included in net position categories as follows:

- (i) as increases in restricted nonexpendable net position if the terms of the gift require that they be added to the principal of a permanent endowment fund;
- (ii) as increases in restricted expendable net position if the terms of the gift or the College's interpretation of relevant state law impose restrictions on the current use of the income or net gains. The College has relied upon the Massachusetts Attorney General's interpretation of state law that unappropriated endowment gains should generally be classified as restricted expendable; and
- (iii) as increases in unrestricted net position in all other cases.

The College categorizes the fair value measurements of its investments based on the hierarchy established by generally accepted accounting principles as prescribed by the GASB. The fair value hierarchy, which has three levels, is based on the valuation inputs used to measure an asset's fair value: Level 1 inputs are quoted prices in active markets for identical assets; Level 2 inputs are significant other observable inputs; Level 3 inputs are significant unobservable inputs. The College does not have any investments that are measured using Level 2 or 3 inputs.

Prepaid Expenses and Other Current Assets

Other current assets primarily consists of inventories of books, publications, and supplies are stated at the lower of cost or market.

Allowance for Doubtful Accounts

Accounts receivable are periodically evaluated for collectability based on past history with students. Provisions for losses on receivables are determined on the basis of less experience, known and inherent risks and current economic conditions.

(an agency of the Commonwealth of Massachusetts)

Notes to the Financial Statements - Continued

June 30, 2018

Note 1 - Summary of Significant Accounting Policies - Continued

Capital Assets

Real estate assets, including improvements, are generally stated at cost. Furnishings, equipment, and collection items are stated at cost at date of acquisition or, in the case of gifts, at fair value at date of donation. In accordance with the state's capitalization policy, only those items with a unit cost of more than \$50,000 are capitalized. Library materials are generally capitalized and amortized over a five-year period. Interest costs on debt related to capital assets are capitalized during the construction period. College capital assets, with the exception of land and construction in progress, are depreciated on a straight-line basis over their estimated useful lives, which range from 3 to 40 years. The costs of normal maintenance and repairs that do not add to the value of the asset or materially extend assets lives are not capitalized.

The College does not hold collections of historical treasures, works of art, or other items that are not inexhaustible by their nature and are of immeasurable intrinsic value, thus not requiring capitalization or depreciation in accordance with GASB guidelines.

Tax Status

The College is an agency of the Commonwealth of Massachusetts and is therefore generally exempt from income taxes under Section 115 of the Internal Revenue Code.

Fringe Benefits

The College participates in the Commonwealth's fringe benefit programs, including health insurance, unemployment, pension and workers' compensation benefits. Health insurance, unemployment and pension costs are billed through a fringe benefit rate charged to the College. Workers' compensation costs are assessed separately based on the College's actual experience.

Compensated Absences

Employees earn the right to be compensated during absences for vacation leave and sick leave, along with compensatory time. Accrued vacation is the amount earned by all eligible employees through June 30, 2018. The accrued sick leave balance represents 20% of amounts earned by those employees with ten or more years of state service at June 30, 2018. Upon retirement, these employees are entitled to receive payment for this accrued balance.

(an agency of the Commonwealth of Massachusetts)

Notes to the Financial Statements - Continued

June 30, 2018

Note 1 - Summary of Significant Accounting Policies - Continued

Pensions

For purposes of measuring the net pension liability, deferred outflows of resources and deferred inflows of resources related to pensions, and pension expense, information about the fiduciary net position of the Massachusetts State Employees' Retirement System plan ("SERS") and the additions to/deductions from SERS' fiduciary net position have been determined on the same basis as they are reported by SERS. For this purpose, benefit payments (including refunds of employee contributions) are recognized when due and payable in accordance with the benefit terms. Investments are reported at fair value.

Postemployment Benefits Other Than Pensions ("OPEB")

For purposes of measuring the College's net OPEB liability, deferred outflows of resources and deferred inflows of resources related to OPEB, and OPEB expense, information about the fiduciary net position of the State Retirees' Benefit Trust ("SRBT") and additions to/deductions from SRBT's fiduciary net position have been determined on the same basis as they are reported by SRBT. For this purpose, SRBT recognizes benefit payments when due and payable in accordance with the benefit terms. Investments are reported at fair value, except for money market investments and participating interest-earning investment contracts that have a maturity at the time of purchase of one year or less, which are reported at cost.

Workers' Compensation

The Commonwealth provides workers' compensation coverage to its independent agencies on a self-insured basis. The Commonwealth requires the College to record its portion of the workers' compensation in its records. Workers' compensation costs are actuarially determined based on the College's actual experience.

Student Deposits and Unearned Revenue

Deposits and advance payments received for tuition and fees related to certain summer programs and tuition received for the following academic year are unearned and recorded as revenues when earned.

Student Tuition and Fees

Student tuition and fees are presented net of scholarships and fellowships applied to students' accounts. Certain other scholarship amounts are paid directly to, or refunded to, the student and are generally reflected as operating expenses.

(an agency of the Commonwealth of Massachusetts)

Notes to the Financial Statements - Continued

June 30, 2018

Note 1 - Summary of Significant Accounting Policies - Continued

Use of Estimates

The preparation of financial statements in conformity with accounting principles generally accepted in the United States of America requires management to make estimates and assumptions about future events. These estimates and assumptions affect the reported amounts of assets and liabilities and disclosure of contingent assets and liabilities at the date of the financial statements, as well as reported amounts of revenues and expenses during the reporting period. Management evaluates the estimates and assumptions on an ongoing basis using historical experience and other factors that management believes to be reasonable under the circumstances. Adjustments to estimates and assumptions are made as facts and circumstances require. As future events and their effects cannot be determined with certainty, actual results may differ from the estimates used in preparing the accompanying financial statements. Significant estimates and assumptions are required as part of estimating an allowance for doubtful accounts, depreciation, and determining the net pension and OPEB liabilities.

New Governmental Accounting Pronouncements

GASB Statement 83 – Certain Asset Retirement Obligations ("AROs") is effective for periods beginning after June 15, 2018. An ARO is a legally enforceable liability associated with the retirement of a tangible capital asset. This Statement establishes criteria for determining the timing and pattern of recognition of a liability and a corresponding deferred outflow of resources for AROs and requires that recognition occur when the liability is both incurred and reasonably estimable. Management has not completed its review of the requirements of this standard and its applicability.

GASB Statement 84 – *Fiduciary Activities* is effective for periods beginning after December 15, 2018. The objective of this Statement is to establish criteria for identifying fiduciary activities. Activity meeting the established criteria would then be presented in a statement of fiduciary net position and a statement of changes in fiduciary net position. Pension and other employee benefit trust funds, investment trust funds, private-purpose trust funds and custodial funds would be reported, as applicable, according to this Statement. Information of component units of a primary government would be combined and shown in the aggregate with the fiduciary funds of the primary government. Under this Statement, a liability could be recognized to the beneficiaries in a fiduciary fund if the government has been compelled to disburse fiduciary resources. Management has not completed its review of the requirements of this standard and its applicability.

(an agency of the Commonwealth of Massachusetts)

Notes to the Financial Statements - Continued

June 30, 2018

Note 1 - Summary of Significant Accounting Policies - Continued

New Governmental Accounting Pronouncements - continued

GASB Statement 87 - Leases is effective for periods beginning after December 15, 2019. Implementation of this standard will require lessees to recognize on their statement of net position the rights and obligations resulting from leases categorized as operating leases as assets, liabilities, or deferred inflows / outflows of resources. It provides for an election on leases with terms of less than twelve months to be excluded from this Standard. Management has not completed its review of the requirements of this standard and its applicability.

GASB Statement 88 – Certain Disclosures Related to Debt, Including Direct Borrowings and Placements is effective for years beginning after June 15, 2018. Implementation of this standard will require additional disclosures in the notes to financial statements, including unused lines of credit; assets pledged as collateral for the debt; and terms specified in debt agreements related to significant events of default with finance-related consequences, significant termination events with finance-related consequences, and significant subjective acceleration clauses. Management has not completed its review of the requirements of this standard and its applicability.

GASB Statement 89 – Accounting for Interest Costs Incurred before the End of a Construction Period is effective for reporting periods beginning after December 15, 2019. The objectives of this Statement are (1) to enhance the relevance and comparability of information about capital assets and the cost of borrowing for a reporting period and (2) to simplify accounting for interest cost incurred before the end of a construction period. Management has not completed its review of the requirements of this standard and its applicability.

Note 2 – <u>Implementation of Newly Effective Accounting Standard, Restatement of Previously Issued Financial Statements, and Prior Period Adjustment</u>

The College implemented GASB Statement Number 75 ("GASB 75"), Accounting and Financial Reporting for Postemployment Benefits Other Than Pensions as of July 1, 2017.

Subsequent to the original issuance of these financial statements, management was advised of an error in the calculation of OPEB pertaining to projected pay increases for employees in the allocation of the actuarial present value of projected benefit payments to past and future services as of June 30, 2018 and July 1, 2017.

The table below presents the effects of implementing GASB 75 and the correction to the previously issued financial statements.

(an agency of the Commonwealth of Massachusetts)

Notes to the Financial Statements - Continued

June 30, 2018

Note 2 – <u>Implementation of Newly Effective Accounting Standard, Restatement of Previously Issued Financial Statements, and Prior Period Adjustment - Continued</u>

		s Previously Reported June 30, 2017	Implementation of GASB 75	As Previously Reported at July 1, 2017	Correction of the Error	As Restated July 1, 2017
Statement of Net Position:						
Deferred outflows related to OPEB	\$	-	437,335	437,335	-	\$ 437,335
Net OPEB liability	\$	-	19,465,645	19,465,645	(2,569,549)	\$ 16,896,096
Unrestricted net position	\$	4,840,122	(19,028,310)	(14,188,188)	2,569,549	\$ (11,618,639)
	A	s Previously				
		Reported	Correction of	As Restated		
	at .	June 30, 2018	the Error	at June 30, 2018		
Statement of Net Position:						
Deferred outflows related to OPEB	\$	2,372,480	(243,872)	\$ 2,128,608		
Net OPEB liability	\$	19,648,543	(2,275,790)	\$ 17,372,753		
Deferred inflows related to OPEB	\$	2,615,270	(575,988)	\$ 2,039,282		
Unrestricted net position	\$	(16,446,982)	2,607,906	\$ (13,839,076)	1	
Statement of Revenues and Expenses:						
Operating expenses	\$	62,327,696	(38,357)	\$ 62,289,339		

Foundation

During the year-ended June 30, 2018, the Foundation determined that it should have capitalized leasehold improvement that were previously expensed. As a result at June 30, 2017, the Foundation increased leasehold improvements and net investments in capital assets by \$982,347.

(an agency of the Commonwealth of Massachusetts)

Notes to the Financial Statements - Continued

June 30, 2018

Note 3 - Cash and Investments

Deposits and investments consist of the following at June 30:

Deposits and investments	2018
Cash on deposit	\$ 1,516,568
Money market funds	25,081
Total deposits	1,541,649
Debt securities	4,412,739
Equity investments	7,970,050
Total investments	12,382,789
Total deposits and investments	\$ 13,924,438

Concentration of Credit Risk

The College places no limit on the amount it may invest in any one issuer. The following investments represent more than 5 percent of the College's investments as of June 30:

	2018
Common Fund:	
Multi-Strategy Bond Fund	32.7%
Multi-Strategy Equity Fund	22.6%
Core Equity Fund	30.7%
Eaton Vance	
Equities	8.4%

Custodial Credit Risk

As a means of limiting the College's exposure to interest rate risk, the College diversifies its investments by security type and limits holdings in any one type of investment with any one issuer. The College coordinates its investment maturities to closely match cash flow needs.

(an agency of the Commonwealth of Massachusetts)

Notes to the Financial Statements - Continued

June 30, 2018

Note 3 - Cash and Investments - Continued

Custodial Credit Risk - Continued

Custodial credit risk is the risk that, in the event of a bank failure, the College's deposits might not be recovered. Some banking institutions that hold the College's funds, obtained specific depository insurance to mitigate the College's credit risk associated with funds deposited in excess of federally insured limits. At June 30, 2018, the bank balance of the College's deposits of \$1,529,654 was not exposed to custodial credit risk as uninsured and uncollateralized.

Investment Policy

In accordance with Chapter 15A of the Massachusetts General Laws, the Board of Trustees has adopted an investment policy that applies to locally held funds that are not appropriated by the state legislature or derived from federal allocations. The principal objectives of the investment policy are: (1) preservation of capital and safety of principal, (2) minimizing price volatility, (3) liquidity, (4) return on investment, and (5) diversification. The Board of Trustees will support the investment of trust funds in a variety of domestic and international vehicles, including bank instruments, equities, bonds, government and commercial paper of high quality and mutual funds holding any or all of the above. The Board will, from time to time, establish investment fund ceilings and broad asset allocation guidelines, and delegates to the President or his designee the authority to determine the exact dollar amounts to be invested within those established limits and guidelines.

The following is the quality ratings for the College's debt investments as of June 30:

	Quality ratings											
Debt investments	Fair Value		AAA		AA/AA-		A/A-		BBB-+&-		Unrated	
U.S. Treasury Notes and				<u>.</u>								
Government securities 1.0% to												
2.38%	\$	195,393	\$	195,393	\$	-	\$	-	\$	-	\$	-
Corporate Debt securities 2.25%												
to 6.75%		114,182		4,921		54,552		49,819		4,890		-
Fixed Income Mutual Funds		60,528		-		-		60,528		-		-
Foreign Assets - Corporate		-		-		-		-		-		-
Common Fund:												
Multi-Strategy Bond Fund		4,042,636	_	<u>-</u>	_	4,042,636	_			<u> </u>		
	\$	4,412,739	\$	200,314	\$	4,097,188	\$	110,347	\$	4,890	\$	

(an agency of the Commonwealth of Massachusetts)

Notes to the Financial Statements - Continued

June 30, 2018

Note 3 - Cash and Investments - Continued

Maturities of Debt Securities

The following is the investment maturities for the Colleges fixed income investments as of June 30:

	Investment maturities (in years)			
Investment type	Fair value	Less than 1	1 to 5	6 to 10
Debt secutities				
U.S. Treasury Notes and				
Government Securities 1.0% to				
2.375%	\$ 195,393	\$ -	\$ 195,393	\$ -
Corporate Debt Securities 1.0%				
to 6.75%	114,182	15,044	79,423	19,715
Fixed Income Mutual Funds	60,528	60,528	-	-
Common Fund:				
Multi-Strategy Bond Fund	4,042,636	_	_	4,042,636
	4,412,739	75,572	274,816	4,062,351
Other Investments				
Equity Investments				
Common Fund:				
Multi-Strategy Equity Fund	2,799,844			
Core Equity Fund	3,803,488			
Equities	1,114,253			
Foreign Preferred Stock	-			
Foreign Mutual Funds	252,465			
	7,970,050			
Total	\$ 12,382,789	=		

Fair Value Hierarchy

The fair value hierarchy categorizes inputs to valuation techniques used to measure fair value into three levels. Level 1 inputs are quoted market prices for identical assets or liabilities in active markets that a government can access at the measurement date. Level 2 inputs are inputs, other than quoted prices included within Level 1, that are observable for an asset or liability, directly or indirectly. Level 3 inputs are unobservable inputs. The highest priority is assigned to Level 1 inputs and the lowest to Level 3 inputs.

If the fair value is measured using inputs from more than one level of the hierarchy, the measurement is considered to be based on the lowest priority input level that is significant to the entire measurement. Valuation techniques used should maximize the use of the observable inputs and minimize the use of unobservable inputs.

(an agency of the Commonwealth of Massachusetts)

Notes to the Financial Statements - Continued

June 30, 2018

Note 3 - Cash and Investments - Continued

Fair Value Hierarchy - continued

The asset's fair value measurement level within the fair value hierarchy is based on the lowest level of any input that is significant to the fair value measurement. The following is a description of the valuation methodologies used for assets at fair value on a recurring basis.

Equity securities: Consist primarily of stocks traded on U.S. and non-U.S. security exchanges valued by the pricing method determined by investment managers at closing market prices on the valuation date. Stocks traded on active exchanges and valued at quoted market prices and documented trade history for identical assets are categorized within Level 1 of the fair value hierarchy.

U.S. Treasury and agency securities: Securities issued by the U.S. government, its agencies, authorities and instrumentalities are valued using quoted prices, documented trade history in the security, and pricing models maximizing the use of observable inputs determined by investment managers.

Corporate debt instruments: Valued either by using pricing models maximizing the use of observable inputs for similar securities or valued by the investment manager.

Mutual funds: Valued at the daily closing price as reported by the fund. Mutual funds held by the College are open-end funds that are registered with the Securities and Exchange Commission. Mutual funds held in foreign countries are traded in similar markets as the U.S. Mutual funds held by the College and classified as Level 1 are deemed to be actively traded.

The preceding methods described may produce a fair value calculation that may not be indicative of net realizable value or reflective of future fair values. Furthermore, although the College believes its valuation methods are appropriate and consistent with other market participants, the use of different methodologies or assumptions to determine if the fair value of certain financial instruments could result in a different fair value measurement at the reporting date.

At June 30, 2018, all investments are categorized in Level 1 of the fair value hierarchy except corporate debt securities which are valued at Level 2.

(an agency of the Commonwealth of Massachusetts)

Notes to the Financial Statements - Continued

June 30, 2018

Note 3 - Cash and Investments - Continued

Investments of the Foundation

	Fair Value at June		
	30, 2018		
Community Foundation of Western Massachusetts -			
Global Growth Profile	\$	20,887	
Eaton Vance Trust Company:			
Money Market Fund		178,376	
Fixed Income		3,067,890	
Equities	,	7,593,982	
Foreign Assets			
Equities		612,801	
Mutual Funds		1,907,842	
Total	\$	13,381,778	

Promulgations of the Financial Accounting Standards Board have established a framework for measuring fair value of the investments, which provides a hierarchy that prioritizes the inputs to valuation techniques used to measure fair value. Please refer to the financial statements of the respective component unit for more information.

Note 4 - Cash Held by State Treasurer

Accounts payable and accrued salaries to be funded from state-appropriated funds totaled \$405,450 at June 30, 2018. The College has recorded a comparable dollar amount of cash held by the State Treasurer for the benefit of the College, which was subsequently utilized to pay for such liabilities.

Note 5 - Accounts Receivable

Accounts receivable include the following at June 30:

	2018
Student accounts receivable	\$ 4,511,899
Grants receivable	287,308
State receivables	1,077,170
Other receivables	581,663
Less allowance for doubtful accounts	(2,267,522)
	\$ 4,190,518

(an agency of the Commonwealth of Massachusetts)

Notes to the Financial Statements - Continued

June 30, 2018

Note 6 - Capital Assets

Capital assets of the College consist of the following at June 30:

	Estimated lives (in years)	Beginning Balance	Additions	Reclassification	Ending Balance	
Capital assets not depreciated:	,				Ü	
Land		\$ 264,421	\$ -		\$ 264,421	
Construction in progress		13,368,195	15,971,751	(2,280,306)	27,059,640	
Total not depreciated		13,632,616	15,971,751	(2,280,306)	27,324,061	
Capital assets depreciated:						
Buildings, including improvements	20-40	85,008,305	341,034	1,021,051	86,370,390	
Furnishings and equipment	3-10	10,491,798	1,101,611	1,259,255	12,852,664	
(including cost of capital leases)						
Books	5	1,216,331	-		1,216,331	
Total depreciated		96,716,434	1,442,645	2,280,306	100,439,385	
Less: accumulated depreciation						
Building, including improvements		(55,165,045)	(2,121,622)	-	(57,286,667)	
Furnishings and equipment		(8,382,089)	(806,584)	-	(9,188,673)	
Books		(1,216,331)	<u>-</u>		(1,216,331)	
Total accumulated depreciation		(64,763,465)	(2,928,206)		(67,691,671)	
Capital assets, net		\$ 45,585,585	\$ 14,486,190	<u> </u>	\$ 60,071,775	

(an agency of the Commonwealth of Massachusetts)

Notes to the Financial Statements - Continued

June 30, 2018

Note 7 - Long-Term Liabilities

Long-term liabilities at June 30, consist of the following:

	(Restated) Beginning Balance	Additions	Reductions	Ending Balance	Current portion	Long-term
Notes Payable:	Balance	Additions	reductions	Ending Daranee	Current portion	portion
Notes payable	\$ 2,995,707	\$ -	\$ -	\$ 2,995,707	\$ 100,601	\$ 2,895,106
Bonds payable	8,240,000	<u>-</u> _	(515,000)	7,725,000	515,000	7,210,000
Total notes payable	11,235,707	-	(515,000)	10,720,707	615,601	10,105,106
Liabilities for compensated absenses and other:						
Accrued sick and vacation	4,234,923	58,060	(118,378)	4,174,605	2,718,652	1,455,953
Workers' compensation	376,652	9,368	(20,257)	365,763	77,542	288,221
Net pension liability	9,496,282	-	(564,303)	8,931,979	-	8,931,979
Net OPEB liability	16,896,096	476,657		17,372,753	<u> </u>	17,372,753
Total liabilities	31,003,953	_544,085	(702,938)	30,845,100	2,796,194	28,048,906
Total long-term liabilities	\$ 42,239,660	\$544,085	\$(1,217,938)	\$ 41,565,807	\$ 3,411,795	\$ 38,154,012

Operating Leases

The College leases classrooms and office space for its Ludlow and Intermodal campuses and also leases office equipment under operating leases. Rental expense for operating leases was \$370,776 for the year ended June 30, 2018, respectively. The following schedule summarizes future minimum payments under non-cancelable leases as of June 30, 2018:

Years Ending June 30,	Operating <u>Le</u>	<u>ases</u>
2019	\$ 1,313,4	146
2020	833,0	
2021	283,0	007
2022	272,	539
2023	280,	714
2024-2028	1,369,9	947
	\$ 4,352,6	660

(an agency of the Commonwealth of Massachusetts)

Notes to the Financial Statements - Continued

June 30, 2018

Note 7 - Long-Term Liabilities - Continued

Operating Leases - continued

The College entered into a ten-year lease agreement with the Foundation to lease classroom space in downtown Holyoke. The agreement calls for monthly rental payments of approximately \$100,000 for the first two years of the agreement before reducing to \$22,000 per month with incremental increases at 3% each year thereafter. The College and Foundation recognize rental income and expense, respectively, on the straight-line basis over the lease term regardless of the actual cash payments. As a result, the individual statements of net position for each entity could include prepaid rent, for payments less than the straight-line amortization, or accrued rent expense for payment less than the straight-line amortization.

Bond Payable

In October 2012, the College borrowed \$10,300,000 in a bond issue (Series 2012) through the Massachusetts Development Finance Agency ("MDFA"). The bonds are payable annually commencing on November 1, 2013 through 2032 in principal repayment amounts of \$515,000. Interest is payable semi-annually (November 1 and May 1) at a predetermined fixed rate of 3.08% through 2022, at which time a recalculation, based on the Federal Home Loan Bank Rate, will fix the rate for the remainder of the term of the bond.

Note Payable

In January 2016, the College executed a Memorandum of Understanding with Massachusetts Division of Capital Asset Management and Maintenance ("DCAMM") to undertake an Energy Equipment Design-Build Project at the College with the goal of making the facility more energy efficient, thus reducing utility expenses. The project was partially financed by Commonwealth General Obligation bond funds and utility incentives, with the balance being loaned to the College from the Clean Energy Investment Program ("CEIP") Fund. The total value of the project was \$6,100,208, with the CEIP loan to the College totaling \$2,995,707, at a fixed interest rate of 4%, to be repaid over 20 years after DCAMM closes the project. The project was finalized during 2018, with payments commencing in 2019.

(an agency of the Commonwealth of Massachusetts)

Notes to the Financial Statements - Continued

June 30, 2018

Note 7 - Long-Term Liabilities - Continued

As of June 30, 2018, principal and interest payments on the bond and loan payable for the next five years and in subsequent five-year periods are as follows:

]	Principal		Interest*
Fiscal year ending June 30:				
2019	\$	615,601	\$	353,088
2020		619,625		333,554
2021		623,810		312,714
2022		628,163		292,279
2023		632,689		271,671
2024-2028		3,237,939		1,043,241
2029-2033		3,381,567		496,983
2034-2038		981,313	_	120,834
	\$	10,720,707	\$	3,224,364

^{*}Based on current 3.08% interest rate for Bond and 4.0% fixed interest rate for the note payable.

Note 8 - **Deferred Inflows of Resources**

The College received grants of \$3,800,000 from the Massachusetts Life Science Center, a state-funded investment agency, to assist with the construction costs of the College's new Center for Health Sciences. At June 30, 2018 approximately \$2,600,000 has been recogized for construction costs paid on the project.

Note 9 - Restricted Net Position

The College is the recipient of funds that are subject to various external constraints upon their use, either as to purpose or time and are restricted for instructional, department and scholarship purposes.

The Foundation's restricted – nonexpendable net position consists of endowment funds to be held in perpetuity, whose income is mainly used for various scholarships and

Note 10 - Contingencies

Various lawsuits are pending or threatened against the College, which arose from the ordinary course of operations. In the opinion of management, no litigation is now pending or threatened that would materially affect the College's financial position.

(an agency of the Commonwealth of Massachusetts)

Notes to the Financial Statements - Continued

June 30, 2018

Note 10 - Contingencies - Continued

The College receives significant financial assistance from federal and state agencies in the form of grants. Expenditures of funds under these programs require compliance with the grant agreements and are subject to audit. Any disallowed expenditures resulting from such audits become a liability of the College. In the opinion of management such adjustments, if any, are not expected to materially affect the financial condition of the College.

The College participates in the Massachusetts College Savings Prepaid Tuition Program (the "Program"). Individuals pay into the Program in advance for future tuition at the cost of tuition at the time of election to participate, increased by changes in the Consumer Price Index plus 2%. The College is obligated to accept from the Program as payment of tuition the amount determined by this Program without regard to the standard tuition rate in effect at the time of the individual's enrollment at the College. The effect of this Program cannot be determined as it is contingent on future tuition increases and the Program participants who attend the College.

The College participates in the various programs administered by the Commonwealth for property, general liability, automobile liability and workers' compensation. The Commonwealth is self-insured for employees' workers' compensation, casualty, theft, tort claims, and other losses. Such losses, including estimates of amounts incurred but not reported, are obligations of the Commonwealth. For workers' compensation, the Commonwealth assumes the full risk of claims filed under a program managed by the Human Resources Division. For personal injury or property damages, Massachusetts General Laws limit the risk assumed by the Commonwealth to \$100,000 per occurrence, in most circumstances.

Note 11 - Operating Expenses

The College's operating expenses, on a natural classification basis, are composed of the following for the year ended June 30, 2018:

Compensation and benefits	\$47,732,484
Supplies and services	8,604,548
Depreciation and amortization	2,928,206
Scholarships	3,024,101

\$62,289,339

(an agency of the Commonwealth of Massachusetts)

Notes to the Financial Statements - Continued

June 30, 2018

Note 12 - State Appropriation

The College's state appropriations are composed of the following for the year ended June 30, 2018:

Direct unrestricted appropriations:	\$ 20,208,910
Add: fringe benefits for benefited	
employees on the state payroll	6,906,662
Less: day school tuition remitted to the state	
and include in tuition and fee revenue	(630,413)
Total unrestricted appropriations	26,485,159
Restricted appropriations:	
Workforce development project	50,000
Other	 76,687
Total restricted appropriations	126,687
Capital appropriations	
Department of Capital Asset Management Allocation	\$ 12,525,294
Total appropriations	\$ 39,137,140

Note 13 - **Pensions**

Defined Benefit Plan Description

Certain employees of the College participate in a cost-sharing multiple-employer defined benefit pension plan – the Massachusetts State Employees' Retirement System – administered by the Massachusetts State Board of Retirement (the "Board"), which is a public employee retirement system ("PERS"). Under a cost-sharing plan, pension obligations for employees of all employers are pooled and plan assets are available to pay the benefits through the plan, regardless of the status of the employers' payment of its pension obligations to the plan. The plan provides retirement and disability benefits and death benefits to plan members and beneficiaries.

The Massachusetts State Employees' Retirement System does not issue stand-alone financial statements. Additional information regarding the Plan is contained in the Commonwealth's financial statements, which is available on-line from the Office of State Comptroller's website.

(an agency of the Commonwealth of Massachusetts)

Notes to the Financial Statements - Continued

June 30, 2018

Note 13 - Pensions - Continued

Benefit Provisions

SERS provides retirement, disability, survivor and death benefits to members and their beneficiaries. Massachusetts General Laws ("MGL") establishes uniform benefit and contribution requirements for all contributory PERS. These requirements provide for superannuation retirement allowance benefits up to a maximum of 80% of a member's highest three-year average annual rate of regular compensation. For employees hired after April 1, 2012, retirement allowances are calculated based on the last five years or any five consecutive years, whichever is greater in terms of compensation. Benefit payments are based upon a member's age, length of creditable service, and group creditable service, and group classification. The authority for amending these provisions rests with the Massachusetts State Legislature (the "Legislature").

Members become vested after ten years of creditable service. A superannuation retirement allowance may be received upon the completion of twenty years of service or upon reaching the age of 55 with ten years of service. Normal retirement for most employees occurs at age 65; for certain hazardous duty and public safety positions, normal retirement is at age 55. Most employees who joined the system after April 1, 2012 are not eligible for retirement until they have reached age 60.

Contributions

The SERS' funding policies have been established by Chapter 32 of the MGL. The Legislature has the authority to amend these policies. The annuity portion of the SERS retirement allowance is funded by employees, who contribute a percentage of their regular compensation. Costs of administering the plan are funded out of plan assets.

Member contributions for SERS vary depending on the most recent date of membership:

Hire Date	Percent of Compensation
Prior to 1975	5% of regular compensation
1975 - 1983	7% of regular compensation
1984 to 6/30/1996	8% of regular compensation
7/1/1996 to present	9% of regular compensation except for State
	Police which is 12% of regular compensation
1979 to present	An additional 2% of regular compensation in
	excess of \$30.000

The Commonwealth does not require the College to contribute funding from its local trust funds for employee paid by state appropriations. Penson funding for employees paid from state appropriations are made through a benefit charge assessed by the Commonwealth. Such pension contributions amounted to \$2,333,921, \$1,945,199 and \$1,778,104 for the years ended June 30, 2018, 2017 and 2016, respectively.

(an agency of the Commonwealth of Massachusetts)

Notes to the Financial Statements - Continued

June 30, 2018

Note 13 - Pensions - Continued

Contributions - continued

For employees covered by SERS but not paid from state appropriations, the College is required to contribute at an actuarially determined rate. The rate was 11.78%, 9.95% and 9.45% of annual covered payroll for the fiscal years ended June 30, 2018, 2017, and 2016, respectively. The College contributed \$693,458, \$544,504 and \$494,529 for the fiscal years ended June 30, 2018, 2017 and 2016, respectively, equal to 100% of the required contributions for each year. Annual covered payroll was approximately 75% for fiscal years ended 2018, 2017 and 2016, respectively.

<u>Pension Liabilities, Pension Expense and Deferred Outflows of Resources and Deferred Inflows of Resources Related to Pensions</u>

At June 30, 2018, the College reported a liability of \$8,931,979, for its proportionate share of the net pension liability related to its participation in SERS. The net pension liability as of June 30, 2018, the reporting date, was measured as of June 30, 2017, the measurement date, and the total pension liability used to calculate the net pension liability was determined by an actuarial valuation as of January 1, 2017 rolled forward to June 30, 2017.

The College's proportion of the net pension liability was based on its share of the Commonwealth of Massachusetts' collective pension amounts allocated on the basis of actual fringe benefit charges assessed to the College for the fiscal year 2018. The Commonwealth's proportionate share was based on actual employer contributions to the SERS for fiscal year 2018 relative to total contributions of all participating employers for the fiscal year. At June 30, 2017, the College's proportion was 0.07%.

For the year ended June 30, 2018, the College recognized pension expense of \$938,613. The College reported deferred outflows of resources and deferred inflows of resources related to pensions from the following sources at June 30, 2018:

<u>Deferred Outflows of Resources Related to Pension</u>

Contributions subsequent to the measurement date	\$	693,458
Differences between expected and		
actual experience		345,347
Changes in proportions from Commonwealth		30,592
Changes in plan actuarial assumptions		929,510
Changes in proportions due to internal allocation		576,320
Total	\$ 2	2,575,227

(an agency of the Commonwealth of Massachusetts)

Notes to the Financial Statements - Continued

June 30, 2018

Note 13 - **Pensions - Continued**

Pension Liabilities, Pension Expense and Deferred Outflows of Resources and Deferred Inflows of Resources Related to Pensions - continued

Deferred Inflows of Resources Related to Pension

Changes in proportions from Commonwealth	\$ 3,184
Changes in proportions due to internal allocation	1,006,342
Differences between expected and	
actual experience	243,017
Differences between projected and	
actual investment earnings	106,425
Total	\$ 1,358,968

The College's contributions of \$693,458 made during the fiscal year ending 2018, subsequent to the measurement date will be recognized as a reduction of the net pension liability in each of the succeeding years. Other amounts reported as deferred outflows of resources and deferred inflows of resources related to pensions will be recognized as increases (decreases) in pension expense as follows:

Years Ending	
<u>June 30,</u>	
2019	\$ 194,299
2020	453,133
2021	139,734
2022	(258,042)
2023	 (6,323)
	\$ 522,801

(an agency of the Commonwealth of Massachusetts)

Notes to the Financial Statements - Continued

June 30, 2018

Note 13 - **Pensions - Continued**

Actuarial Assumptions

The total pension liability was determined using the following actuarial assumptions, applied to all periods included in the measurement:

Measurement date	June 30, 2017
Inflation	3.00%
Salary Increases	4.00% to 9.00%
Investment rate of return	7.50%
Interest rate credited to annuity savings fund	3.50%

For measurement dates June 30, 2017, mortality rates were based on:

- Pre-retirement reflects RP-2014 Blue Collar Employees Table projected with Scale MP-2016 and set forward 1 year for females
- Post-retirement reflects RP-2014 Blue Collar Healthy Annuitant Table projected with Scale MP-2016 and set forward 1 year for females
- Disability reflects RP-2000 Healthy Annuitant Table projected generationally with Scale BB and a base year of 2015 (gender distinct)

The 2018 pension liability for the June 30, 2017 measurement date was determined by an actuarial valuation as of January 1, 2017 and rolled forward to June 30, 2017.

Investment assets of SERS are with the Pension Reserves Investment Trust ("PRIT") Fund. The long-term expected rate of return on pension plan investments was determined using a building-block method in which best-estimate ranges of expected future rates of return are developed for each major asset class. These ranges are combined to produce the long-term expected rate of return by weighting the expected future rates of return by the target asset allocation percentage. Best estimates of geometric rates of return for each major asset class included in the PRIT Fund's target asset allocation as of June 30, are summarized in the following table:

(an agency of the Commonwealth of Massachusetts)

Notes to the Financial Statements - Continued

June 30, 2018

Note 13 - Pensions - Continued

Actuarial Assumptions - continued

	20	18
		Long-term
	Target	expected real
Asset Class	Allocation	rate of return
-		
Global Equity	40%	5.00%
Core Fixed Income	12%	1.10%
Hedge Funds	0%	3.60%
Private Equity	11%	6.60%
Real Estate	10%	3.60%
Portfolio Completion Strategies	13%	3.60%
Value Added Fixed Income	10%	3.80%
Timber/Natural Resources	4%	3.20%
	100%	
	100%	

Discount Rate

The discount rate used to measure the total pension liability was 7.5% at June 30, 2018. The projection of cash flows used to determine the discount rate assumed that plan member contributions will be made at the current contribution rates and the Commonwealth's contributions will be made at rates equal to the difference between actuarially determined contributions rates and the member rates. Based on those assumptions, the pension plan's fiduciary net position was projected to be available to make all projected future benefit payments of current plan members. Therefore, the long-term expected rate of return on pension plan investments was applied to all periods of projected benefit payments to determine the total pension liability.

Sensitivity of the Net Pension Liability to Changes in the Discount Rate

The following table illustrates the sensitivity of the net pension liability calculated using the discount rate as well as what the net pension liability would be if it were calculated using a discount rate that is one-percentage-point lower or one-percentage-point higher than the current rate.

June 30, 2018		
1.% Decrease	Current Discount Rate	1.00% Increase
(6.50%)	(7.50%)	(8.50%)
\$12,164,997	\$8,931,979	\$6,327,724

(an agency of the Commonwealth of Massachusetts)

Notes to the Financial Statements - Continued

June 30, 2018

Note 14 - **OPEB**

Plan Description

As an agency of the Commonwealth, certain employees of the College participate in the Commonwealth's single employer defined benefit-OPEB plan – the State Retirees' Benefit Trust ("SRBT"). Benefits are managed by the Group Insurance Commission ("GIC") and investments are managed by the Pension Reserves Investment Management ("PRIM") Board. The GIC has representation on the Board of Trustees of the State Retirees' Benefits Trust ("Trustees").

The SRBT is set up solely to pay for OPEB benefits and the cost to administer those benefits. It can only be revoked when all such health care and other non-pension benefits, current and future, have been paid or defeased. The GIC administers benefit payments, while the Trustees are responsible for investment decisions.

Management of the SRBT is vested with the board of trustees, which consists of 7 members including the Secretary of Administration and Finance (or their designee), the Executive Director of the GIC (or their designee), the Executive Director of PERAC (or their designee), the State Treasurer (or their designee), the Comptroller (or a designee), 1 person appointed by the Governor and 1 person appointed by the State Treasurer. These members elect 1 person to serve as chair of the board.

The SRBT does not issue a stand-alone audited financial statements, but is reflected as a fiduciary fund in the Commonwealth's audited financial statements.

Benefits Provided

Under Chapter 32A of the Massachusetts General Laws, the Commonwealth is required to provide certain health care and life insurance benefits for retired employees of the Commonwealth, housing authorities, redevelopment authorities and certain other governmental agencies. Substantially all of the Commonwealth's employees may become eligible for these benefits if they reach retirement age while working for the Commonwealth. Eligible retirees are required to contribute a specified percentage of the health care / benefit costs, which are comparable to contributions required from employees. Dental and vision coverage may be purchased by these groups with no subsidy from the Commonwealth.

(an agency of the Commonwealth of Massachusetts)

Notes to the Financial Statements - Continued

June 30, 2018

Note 14 - **OPEB - Continued**

Contributions

Employer and employee contribution rates are set by MGL. The Commonwealth recognizes its share of the costs on an actuarial basis. As of June 30, 2017 and as of the valuation date (January 1, 2017), participants contributed 0% to 20% of premium costs, depending on the date of hire and whether the participant's status is active, retired, or survivor. As part of the fiscal year 2010 General Appropriation Act, all active employees pay an additional 5% of premium costs.

Effective beginning in fiscal year 2014, by statute the Commonwealth is required to allocate, to the SRBT, a portion of revenue received under the Master Settlement Agreement with tobacco companies, increasing from 10% in fiscal year 2014 to 100% by fiscal year 2023. In fiscal year 2017, 10% of tobacco settlement proceeds or approximately \$25 million was allocated to the SRBT. The percentage of proceeds to be transferred to the SRBT in fiscal year 2017 was set at 10%, overriding existing statute.

The Massachusetts General Laws governing employer contributions to SRBT determine whether entities are billed for OPEB costs. Consequently, SRBT developed an effective contribution methodology which allocates total actual contributions amongst the employers in a consistent manner (based on an employer's share of total covered payroll). The College is required to contribute based on Massachusetts General Laws; the rate was 8.92% of annual covered payroll for the fiscal year ended June 30, 2018. The College contributed \$525,030 for the fiscal year ended June 30, 2018 equal to 100% of the required contribution for the year.

OPEB Liabilities, OPEB Expense, and Deferred Outflows of Resources and Deferred Inflows of Resources Related to OPEB

At June 30, 2018, the College reported a liability of \$17,372,753 for its proportionate share of the net OPEB liability related to its participation in SRBT. The net OPEB liability was measured as of June 30, 2017, and the total OPEB liability used to calculate the net OPEB liability was determined by an actuarial valuation as of January 1, 2017. The College's proportion of the net OPEB liability was based on its share of the Commonwealth's collective OPEB amounts allocated on the basis of an effective contribution methodology which allocates total actual contributions amongst the employers in a consistent manner based on the College's share of total covered payroll for the fiscal year 2017. The College's proportionate share was based on the actual employer contributions to the SRBT for fiscal year 2017 relative to total contributions of all participating employers for the fiscal year. At June 30, 2018, the College's proportion was 0.099%.

(an agency of the Commonwealth of Massachusetts)

Notes to the Financial Statements - Continued

June 30, 2018

Note 14 - **OPEB - Continued**

Contributions - continued

For the year ended June 30, 2018, the College recognized OPEB expense of \$1,376,937. The College reported deferred outflows of resources and deferred inflows of resources related to OPEB from the following sources at June 30,:

Deferred Outflows of Resources Related to OPEB

Total deferred inflows related to OPEB

\$	525,030
	36,359
_1	,567,219
<u>\$2</u>	2,128,608
\$	31,696
	39,943
_1	,967,643
	<u>\$2</u>

\$2,039,282

(an agency of the Commonwealth of Massachusetts)

Notes to the Financial Statements - Continued

June 30, 2018

Note 14 - **OPEB - Continued**

Contributions - continued

The College's contribution of \$525,030 reported as deferred outflows of resources related to OPEB resulting from College contributions subsequent to the measurement date will be recognized as a reduction of the net OPEB liability in the following year. Other amounts reported as deferred outflows of resources and deferred inflows of resources related to OPEB will be recognized in OPEB expense as follows:

Years Ended	
<u>June 30,</u>	
• 0.1.0	0.000
2019	\$ (92,269)
2020	(92,269)
2021	(92,269)
2022	(92,269)
2023	(66,628)
	\$(435,704)

Actuarial Assumptions

The total OPEB liability was determined using the following actuarial assumptions, applied to all periods included in the measurement, unless otherwise specified:

Measurement date	June 30, 2017
Inflation	3.00%
Salary increases	4.5% per year
Investment rate of return	7.5%, net of OPEB plan investment expense, including inflation
Health care cost trend rates	8.5%, decreasing by 0.5% each year to an ultimate rate of 5.0% in 2024 for Medical; 5.0% for EGQP; 5.0% for administrative costs

(an agency of the Commonwealth of Massachusetts)

Notes to the Financial Statements - Continued

June 30, 2018

Note 14 - **OPEB - Continued**

Actuarial Assumptions - continued

The mortality rate was in accordance with RP 2014 Blue Collar Mortality Table projected with scale MP-2016 from the central year, with females set forward one year.

The participation rates are actuarially assumed as below:

- 100% of all retirees who currently have health care coverage will continue with the same coverage, except that retirees under age 65 with POS/PPO coverage switch to Indemnity at age 65 and those over 65 with POS/PPO coverage switch to HMO.
- All current retirees, other than those indicated on the census data as not being eligible by Medicare, have Medicare coverage upon attainment of age 65, as do their spouses. All future retirees are assumed to have Medicare coverage upon attainment of age 65.
- 85% of current and future contingent eligible participants will elect health care benefits at age 65, or current age if later.
- Actives, upon retirement, take coverage, and are assumed to have the following coverage:

Retirement Age

	<u>Under 65</u>	Age 65+
Indemnity	40.0%	85.0%
POS/PPO	50.0%	0.0%
HMO	10.0%	15.0%

The actuarial assumptions used in the January 1, 2017 valuation were based on the results of an actuarial experience study for the periods ranging July 1, 2015 through December 31, 2016, depending upon the criteria being evaluated. As a result of this actuarial experience study, the mortality assumption was adjusted in the January 1, 2017 actuarial valuation to more closely reflect actual experience as a result of the recent experience study completed by the Public Employee Retirement Administration Commission ("PERAC").

(an agency of the Commonwealth of Massachusetts)

Notes to the Financial Statements - Continued

June 30, 2018

Note 14 - **OPEB - Continued**

Actuarial Assumptions - continued

The long-term expected rate of return on OPEB plan investments was determined using a building-block method in which best-estimate ranges of expected future rates of return are developed for each major asset class. These ranges are combined to produce the long-term expected rate of return by weighting the expected future rates of return by the target asset allocation percentage.

The SRBT is required to invest in the PRIT Fund. Consequently, information about SRBT's target asset allocation and long-term expected real rate of return as of June 30, 2018, are the same as discussed in the Pension footnote number 12.

Discount Rate

The discount rate used to measure the total OPEB liability was 3.63%. This rate was based on a blend of the Bond Buyer Index rate (3.58%) as of the measurement date and the expected rate of return. The OPEB plan's fiduciary net position was not projected to be available to make all projected future benefit payments for current plan members. The projected "depletion date" when projected benefits are not covered by projected assets is 2023. Therefore, the long-term expected rate of return on OPEB plan investments of 7.50% per annum was not applied to all periods of projected benefit payments to determine the total OPEB liability.

<u>Sensitivity of the College's proportionate share of the net OPEB liability to changes</u> in the discount rate

The following presents the College's proportionate share of the net OPEB liability, as well as what the College's proportionate share of the net OPEB liability would be if it were calculated using a discount rate that is 1-percentage-point lower or 1-percentage-point higher than the current discount rate:

			Cur	rent Discount		
	1.0	00% Decrease		Rate	1.0	00% Increase
2.63%		3.63%		4.63%		
Net OPEB liability	\$	20,622,847	\$	17,372,753	\$	14,788,675

(an agency of the Commonwealth of Massachusetts)

Notes to the Financial Statements - Continued

June 30, 2018

Note 14 - **OPEB - Continued**

Actuarial Assumptions - continued

Sensitivity of the College's proportionate share of the net OPEB liability to changes in the healthcare cost trend rates. The following presents the College's proportionate share of the net OPEB liability, as well as what the College's proportionate share of the net OPEB liability would be if it were calculated using healthcare cost trend rates that are 1-percentage-point lower or 1-percentage-point higher than the current healthcare cost trend rates:

		*	Curre	nt Healthcare		
	1.009	% Decrease	Cost	Trend Rate		
		(B)		(A)	1.00	% Increase (C)
Net OPEB liability	\$	14,373,744	\$	17,372,753	\$	21,319,268

- (A) The current healthcare cost trend rates are as follows:
- 9.0% for Medicare, 5.0% for EGWP and 5.0% for administration costs.
- (B) The healthcare cost trend rates after a 1% decrease are as follows:
- 8.0% for Medicare, 4.0% for EGWP and 4.0% for administrative costs.
- (C) The Healthcare cost trend rates after a 1% increase are as follows: 10.0% for Medicare, 6.0% for EGWP and 6.0% for administrative costs.

Note 15 - Massachusetts Management Accounting and Reporting System

Section 15C of Chapter 15A of the Massachusetts General Laws requires Commonwealth Colleges and Universities to report activity of campus based funds to the Comptroller of the Commonwealth on the Commonwealth's Statewide Accounting System, Massachusetts Management Accounting and Reporting System ("MMARS") on the statutory basis of accounting. The statutory basis of accounting is a modified accrual basis of accounting and differs from the information included in these financial statements. Management believes the amounts reported on MMARS meet the guidelines of the Comptroller's *Guide for Higher Education Audited Financial Statements*.

(an agency of the Commonwealth of Massachusetts)

Notes to the Financial Statements - Continued

June 30, 2018

Note 15 - Massachusetts Management Accounting and Reporting System - Continued

A reconciliation between the College and MMARS as of June 30, is as follows (unaudited):

2018

Revenue per MMARS **\$ 42,869,381**

Revenue per College \$ 42,869,381

Note 16 - **Pass-Through Grants**

The College distributed \$5,818,793 for the years ended June 30, 2018, respectively, for student loans through the U.S. Department of Education Federal Direct Lending Program. These distributions and related funding sources are not included as expenses and revenues or as cash disbursements and cash receipts in the accompanying financial statements.



(an agency of the Commonwealth of Massachusetts)

Schedule of the Proportionate Share of the Net Pension Liability (Unaudited)

Massachusetts State Employees' Retirement System

Report date Valuation date Measurement date	Jan	ne 30, 2018 nuary 1, 2017 ne 30, 2017	Jan	ne 30, 2017 uary 1, 2016 ne 30, 2016	Januar	30, 2016 ry 1, 2015 30, 2015	Jan	ne 30, 2015 uary 1, 2014 ne 30, 2014
Proportion of the collective net pension liability		0.070%		0.069%		0.081%		0.068%
Proportionate share of the collective net								
pension liability	\$	8,931,989	\$	9,496,282	\$	9,174,886	\$	5,028,761
Covered payroll	\$	5,472,402	\$	5,233,111	\$	4,856,747	\$	5,024,426
Proportionate share of the net pension liability as a percentage of its		1/2 220/		191 470/		199,010/		100.000/
covered-employee payroll		163.22%		181.47%		188.91%		100.09%
Plan fiduciary net position as a percentage of the			•					
total pension liability		67.21%		63.48%		67.87%		76.32%



Notes:

The GASB pronouncement requiring the presentation of the information on this schedule became effective for years beginning after June 15, 2015 and is intended to provide data for the most recent ten years.

See accompanying notes to the required supplemental information.

(an agency of the Commonwealth of Massachusetts)

Schedule of Contributions (Unaudited)

Massachusetts State Employees' Retirement System

For the Year Ended June 30, 2017

	2018	2017	2016	2015
Contractually required contribution	\$ 693,458	\$ 544,504	\$ 494,529	\$ 504,616
Contributions in relation to the contractually required contribution	(693,458)	(554,504)	(494,529)	(504,616)
Contribution excess	<u>\$</u> _	<u>\$</u>	<u>\$</u> -	<u>\$</u>
Covered payroll	\$ 5,886,740	\$ 5,472,402	\$ 5,233,111	\$ 4,856,747
Contribution as a percentage of covered-employee payroll	11.78%	9.95%	9.45%	10.39%



Notes:

Employers participating in the Massachusetts State Employees' Retirement System are required by MA General Laws, Section 32, to contribute an actually determined contribution rate each year.

The Schedule is intended to show ten years. Information is only available for three years.

 $See\ accompanying\ notes\ to\ the\ required\ supplemental\ information.$

(an agency of the Commonwealth of Massachusetts)

Notes to the Required Supplementary Information - SERS (Unaudited)

June 30, 2018

Note 1 - Change in Plan Actuarial and Assumptions

Fiscal year June 30, 2018

Change of Benefits:

Chapter 79 of the Acts of 2014 established an early retirement ("ERI") program for certain members of the SERS plan. As a result, the total pension liability of SERS increased by approximately \$10 million as of June 30, 2017.

Assumptions:

The mortality rates were changed as follows:

- Pre-retirement was changed from RP-2000 Employees table projected generationally with Scale BB and a base year of 2009 (gender distinct) to RP-2014 Blue Collar Employees Table projected generationally with Scale MP-2016 and set forward 1 year for females
- Post-retirement was changed from RP-2000 Healthy Annuitant table projected generationally with Scale BB and a base year of 2009 (gender distinct) to RP-2014 Blue Collar Healthy Annuitant Table projected generationally with Scale MP-2016 and set forward 1 year for females
- Disability did not change

These mortality rate changes resulted in an increase of approximately \$304 million in the total pension liability of SERS as of June 30, 2017.

Fiscal year June 30, 2017

Change of Benefits:

Chapter 176 of the Acts of 2011 created a one-time election for eligible members of the Optional Retirement Plan ("ORP") to transfer into the SERS and purchase service for the period while members of the ORP. As a result, the total pension liability of SERS increased by approximately \$400 million as of June 30, 2016.

(an agency of the Commonwealth of Massachusetts)

Notes to the Required Supplementary Information - SERS (Unaudited)

June 30, 2018

Fiscal year June 30, 2016

Change of Benefits:

Chapter 19 of the Acts of 2015 established an ERI program for certain members of the SERS plan. As a result, the total pension liability of SERS increased by approximately \$230 million as of June 30, 2015.

Assumptions:

The discount rate to calculate the pension liability decreased from 7.75% to 7.5%. This change resulted in an increase of approximately \$933 million in the total pension liability of SERS as of June 30, 2015.

The mortality rates were changed as follows:

- Pre-retirement was changed from RP-2000 Employees table projected 20 years with Scale AA (gender distinct) to RP-2000 Employees table projected generationally with Scale BB and a base year of 2009 (gender distinct)
- Post-retirement was changed from RP-2000 Healthy Annuitant table projected 15 years with Scale AA (gender distinct) to RP-2000 Healthy Annuitant table projected generationally with Scale BB and a base year of 2009 (gender distinct)
- Disability was changed from RP-2000 table projected 5 years with Scale AA (gender distinct) set forward three years for males to RP-2000 Healthy Annuitant table projected generationally with Scale BB and a base year of 2015 (gender distinct)

These mortality changes resulted in an increase of approximately \$1.397 billion in the total pension liability of SERS as of June 30, 2015.

Fiscal year June 30, 2015

Assumptions:

An updated experience study encompassed the period January 1, 2006 to December 31, 2011. The study reviewed salary increases and rates of retirement, disability, turnover and mortality. This study adjusted the mortality assumption which resulted in an increase of approximately \$102 million in the total pension liability as of June 30, 2014.

See Independent Auditor's Report.

(an agency of the Commonwealth of Massachusetts)

Schedule of Proportionate Share of Net OPEB Liability (Unaudited)

State Retirees' Benefit Trust

Year ended	June 30, 2018
Measurement date	June 30, 2017
Valuation date	January 1, 2017
Proportion of the collective net OPEB liability	0.099%
Proportionate share of the collective net	
OPEB liability	\$ 17,372,753
College's covered payroll	\$ 5,472,402
College's proportionate share of the net	
OPEB liability as a percentage of its	
covered payroll	317.46%
Plan fiduciary net position as a percentage of the	
total OPEB liability	5.39%

Notes:

The GASB pronouncement requiring the presentation of the information on this schedule became effective for years beginning after June 15, 2017 and is intended to provide data for the most recent ten years.

See accompanying notes to the required supplementary information.

(an agency of the Commonwealth of Massachusetts)

Schedule of Contributions - OPEB (Unaudited)

State Retirees' Benefit Trust

For the Years Ended June 30,

	<u>2018</u>
Statutorily required contribution	\$ 525,030
Contributions in relation to the statutorily required contribution	 (525,030)
Contribution (excess)/deficit	\$
College's covered payroll	\$ 5,886,740
Contribution as a percentage of covered payroll	8.92%

Notes:

Employers participating in the State Retirees' Benefit Trust are required by MA General Laws, Section 32, to contribute an actuarially determined contribution rate each year.

The GASB pronouncement requiring the presentation of the information on this schedule became effective for years beginning after June 15, 2017 and is intended to provide data for the most recent ten years.

See accompanying notes to the required supplementary information.

(an agency of the Commonwealth of Massachusetts)

Notes to the Required Supplementary Information – SRBT (Unaudited)

June 30, 2018

Note 1 - Change in Plan Assumptions

Fiscal year June 30, 2018

Assumptions:

The discount rate was increased to 3.63% based upon a blend of the Bond Buyer Index rate as of the measurement date as required by GASB Statement 74. The June 30, 2016 discount rate was calculated to be 2.80%. This increase in the discount rate resulted in a decrease in the net OPEB liability of approximately \$3.08 billion as of June 30, 2017.



Independent Auditors' Report on Internal Control Over Financial Reporting and on Compliance and Other Matters Based on an Audit of Financial Statements Performed in Accordance with *Government Auditing Standards*

To the Board of Trustees of Holyoke Community College Holyoke, Massachusetts

We have audited, in accordance with auditing standards generally accepted in the United States of America and the standards applicable to financial audits contained in *Government Auditing Standards* issued by the Comptroller General of the United States, the financial statements of Holyoke Community College (the "College"), which comprise the statement of net position as of June 30, 2018 and the related statement of revenues and expenses, and changes in net position, and cash flows for the year then ended, and the related notes to the financial statements, which collectively comprise Holyoke Community College's basic financial statements and have issued our report thereon with a dual date of November 27, 2018 and XXXXXXX XX, XXXX.

Internal Control Over Financial Reporting

In planning and performing our audit of the financial statements, we considered Holyoke Community College's internal control over financial reporting (internal control) to determine the audit procedures that are appropriate in the circumstances for the purpose of expressing our opinions on the financial statements, but not for the purpose of expressing an opinion on the effectiveness of the College's internal control. Accordingly, we do not express an opinion on the effectiveness of the College's internal control.

A deficiency in internal control exists when the design or operation of a control does not allow management or employees, in the normal course of performing their assigned functions, to prevent, or detect and correct, misstatements on a timely basis. A material weakness is a deficiency, or a combination of deficiencies, in internal control, such that there is a reasonable possibility that a material misstatement of the entity's financial statements will not be prevented, or detected and corrected on a timely basis. A significant deficiency is a deficiency, or a combination of deficiencies, in internal control that is less severe than a material weakness, yet important enough to merit attention by those charged with governance.

Our consideration of internal control was for the limited purpose described in the first paragraph of this section and was not designed to identify all deficiencies in internal control that might be material weaknesses or significant deficiencies. Given these limitations, during our audit we did not identify any deficiencies in internal control that we consider to be material weaknesses. However, material weaknesses may exist that have not been identified.

Compliance and Other Matters

As part of obtaining reasonable assurance about whether the Holyoke Community College's financial statements are free from material misstatement, we performed tests of its compliance with certain provisions of laws, regulations, contracts, and grant agreements, noncompliance with which could have a direct and material effect on the determination of financial statement amounts. However, providing an opinion on compliance with those provisions was not an objective of our audit and accordingly, we do not express such an opinion. The results of our tests disclosed no instances of noncompliance or other matters that are required to be reported under *Government Auditing Standards*.

Purpose of this Report

The purpose of this report is solely to describe the scope of our testing of internal control and compliance and the results of that testing, and not to provide an opinion on the effectiveness of the entity's internal control or on compliance. This report is an integral part of an audit performed in accordance with *Government Auditing Standards* in considering the entity's internal control and compliance. Accordingly, this communication is not suitable for any other purpose.

Certified Public Accountants Braintree, Massachusetts

November 27, 2018 (except for Management's Discussion and Analysis, Note 2, Note 7, Note 11, Note 14, and Schedule of Proportionate Share of the Net OPEB Liability, as to which the date is XXXXX, XX, XXXX)

Spring 2019 Resolution in Support of Increased Funding for Public Higher Education

WHEREAS, public education that is available to all students from prekindergarten through higher education is foundational to our democracy; and

WHEREAS, all of our students, no matter where they live or study, deserve access to an affordable public college or university, which prepares them for fulfilling careers and to be contributing members of their communities; and

WHEREAS, the Commonwealth's per-student funding for public higher education has declined by 32 percent since 2001; and

WHEREAS, student debt for public higher education has reached staggering levels, impoverishing students and families, and preventing many from completing their degree programs; and

WHEREAS, faculty and staff in community colleges, state universities and the University of Massachusetts system are experiencing the elimination of programs, service cuts, and increased use of part-time faculty and staff; and

WHEREAS, the Higher Education Finance Commission found in 2014 that our public colleges and universities are underfunded by more than \$500 million a year; and

WHEREAS, the vast majority of students who attend our public colleges and universities live and work in Massachusetts after they graduate, contributing their knowledge and skills to our economy and our communities;

THEREFORE, be it resolved that the **Holyoke Community College Board of Trustees** urges the Legislature to approve and fund a foundation budget for our public higher education system that guarantees all students access to high-quality, debt-free public higher education.



FUNDING THE FUTURE OF PUBLIC EDUCATION IN HOLYOKE

Monday, March 18, 2019

2:00-3:00pm

HCC Library

This event is open to the HCC and Holyoke Community. Faculty are encouraged to bring their students to this event.

In 2014, the Higher Education Finance Commission found that our public colleges and universities are underfunded by \$574 million a year. For Holyoke Community College, that amounts to \$9,688.141 a year.

State funding is decreasing, student loans are increasing, services are reduced, and our community is feeling the impact. Our students, our institutions, and our community deserve more. Join **Senator Jo Comerford, Representative Aaron Vega, Mayor Alex Morse, HCC President Christina Royal** and the HCC community as we discuss funding the future of public education in Holyoke. This is a time to hear from our local leaders, ask questions, and seek answers!

- SD.740, the Cherish Act, aims to improve funding to public higher education institutions across MA! https://malegislature.gov/Bills/191/SD740
- SD.101, the Promise Act, aims to improve funding for public K-12 schools across the MA! https://malegislature.gov/Bills/191/SD101

Helpful Resources:

- The Fund Our Future Campaign: https://massteacher.org/-/media/massteacher/files/ initiatives/education-funding/tools-for-organizers/foffacts.pdf?la=en
- MassBudget Report about Student Debt and Higher Education Funding: http://www.massbudget.org/report_window.php?loc=Educated-and-Encumbered.html

Sponsored by:

The HCC Chapter of the Massachusetts Community College Council (MCCC)

BUILDING THE PUBLIC SCHOOLS AND COLLEGES OUR STUDENTS DESERVE

Fund Our Future is a grassroots campaign with the goal of passing legislation to increase state funding for public education by more than \$1.5 billion a year — more than \$1 billion for public schools and more than \$500 million for public higher education.

The full titles of the bills supported by the Fund Our Future campaign are:

- Promise Act An act providing rightful opportunities and meaningful investment for successful and equitable education
- ► Cherish Act An act committing to higher education the resources to insure a strong and healthy public higher education system

K-12 FUNDING

The 2015 Foundation Budget Review Commission found that the Commonwealth's public school funding formula is outdated — and that the foundation budget is too low by more than \$1 billion.

The *Promise Act*, filed by Sen. Sonia Chang-Díaz (D-Boston) and by Reps. Aaron Vega (D-Holyoke) and Mary Keefe (D-Worcester), would over a period of time implement the four core recommendations of the commission to increase the foundation budget, resulting in more than \$1 billion in new state funding. The bulk of those funds would go to districts with the greatest need and fewest resources. The formula would be changed to:

- Realistically account for districts' health care costs by using actual data to set insurance costs and inflation rates in the foundation budget.
- Modernize the formula to provide adequate support for English learners and lowincome students.
- More accurately account for special education costs to better reflect actual SPED enrollment and the total costs that districts bear for out-of-district students.
- Increase state aid to certain districts to mitigate losses to charter schools.
- Guarantee minimum annual state aid increases to all districts of \$50 per pupil.

HIGHER EDUCATION FUNDING

A recent report found that, accounting for inflation and changes in student enrollment, public higher education in Massachusetts has been cut by 31 percent since FY01. The same report found that the share of higher education costs borne by students and their families shifted dramatically over this same period, from approximately 30 percent in FY01 to approximately 55 percent in FY16.

The impacts of this chronic underfunding are keenly felt by both our students and our dedicated faculty and staff. The *Cherish Act*, filed by Sen. Jo Comerford (D-Northampton) and Reps. Sean Garballey (D-Arlington) and Paul Mark (D-Peru), would reaffirm the state's commitment to public higher education by:

- Implementing the core finding of the 2014 Higher Education Finance Commission, resulting in more than \$500 million in additional funding for public higher education. These new funds must supplement — not supplant — existing funding.
- Establishing in statute a fair and adequate minimum funding level for public higher education at no less than the FY01 per-student funding level, adjusted for inflation.
- Freezing tuition and fees for five years, as long as the Legislature appropriates the funds required to reach FY01 per-student funding levels in five years.